



### Tasmanian Racing Club, Hobart, November 17, 2013

Compilation date: November 18, 2013, 9:00:06 AM (EST)

### Copyright © 2013 Tasracing Pty Ltd. All rights reserved.

Trademarks. StrideMASTER is a registered trademark of Thoroughbred Ratings Pty Ltd.

#### Disclaimer.

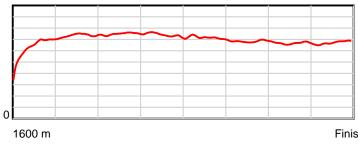




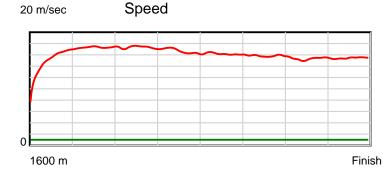
### November 17, 2013, Race 5, MDN/CL1-SW, Distance 1600m, Elwick Course Proper - Offset 5m

Result	TAB no.	Horse (Barrier)	1600 to	1400m to	1200m to	1000m to	800m to	600m to	400m to	200m to	Total or	Margin
1st	6	Player One (4)	1400m	1200m	1000m	800m	600m	400m	200m	WP	Average	
		Position in running (margin)	-	6(3.6)	6(3.6)	3(1.5)	1(0.0)	1(0.0)	1(0.0)	1(0.0)		0.00
		Sectional time (s)	16.79	11.27	11.46	11.96	12.31	12.77	12.98	12.81		
		Cumulative time (s)	102.36	85.57	74.29	62.83	50.87	38.56	25.80	12.81	1:42.36	
		Speed (m/s)	11.91	17.75	17.45	16.72	16.25	15.66	15.41	15.61	15.63	
		Stride length (m)	5.07	7.54	7.54	7.42	7.19	6.76	6.70	6.79	6.77	
		Stride duration (s)	0.420	0.425	0.432	0.444	0.442	0.432	0.435	0.435	0.433	
		Stride efficiency (%)	40.10	88.74	88.92	85.96	80.79	71.47	70.08	72.04	71.70	
		Stride count	39.48	26.54	26.51	26.97	27.82	29.57	29.86	29.46	236.21	



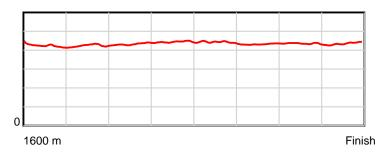




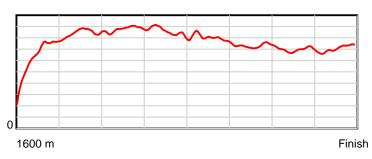




Stride duration







Note: Horizontal distance axis grid lines are 200m furlongs.

Disclaimer.

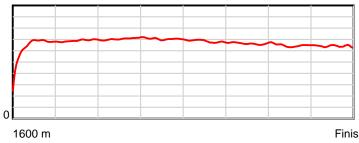


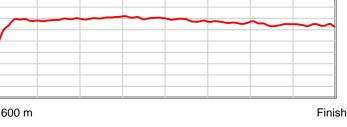


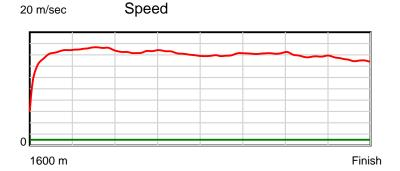
### November 17, 2013, Race 5, MDN/CL1-SW, Distance 1600m, Elwick Course Proper - Offset 5m

Result	TAB no.	Horse (Barrier)	1600 to	1400m to	1200m to	1000m to	800m to	600m to	400m to	200m to	Total or	Margin
2nd	7	Carnelian Crys (3)	1400m	1200m	1000m	800m	600m	400m	200m	WP	Average	
		Position in running (margin)	-	1(0.0)	2(0.4)	2(0.6)	3(1.4)	3(3.0)	2(1.7)	2(0.6)		2.50
		Sectional time (s)	16.30	11.33	11.87	12.33	12.56	12.56	12.80	13.08		
		Cumulative time (s)	102.84	86.54	75.21	63.34	51.01	38.44	25.89	13.08	1:42.84	
		Speed (m/s)	12.27	17.65	16.85	16.22	15.92	15.92	15.62	15.29	15.56	
		Stride length (m)	5.15	7.11	7.19	7.03	6.80	6.51	6.39	6.47	6.52	
		Stride duration (s)	0.412	0.403	0.427	0.433	0.427	0.408	0.409	0.423	0.419	
		Stride efficiency (%)	41.42	78.96	80.86	77.20	72.32	66.13	63.83	65.46	66.34	
		Stride count	38.85	28.14	27.80	28.45	29.40	30.74	31.29	30.90	245.57	

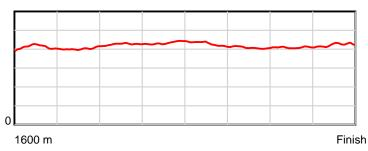






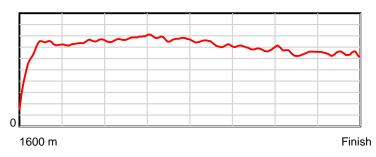






Stride duration





Note: Horizontal distance axis grid lines are 200m furlongs.

Disclaimer.

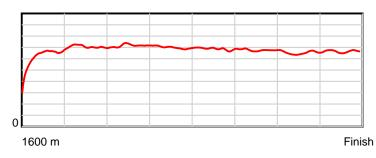


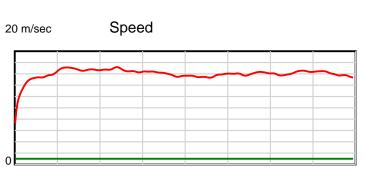


### November 17, 2013, Race 5, MDN/CL1-SW, Distance 1600m, Elwick Course Proper - Offset 5m

Result	TAB no.	Horse (Barrier)	1600 to	1400m to	1200m to	1000m to	800m to	600m to	400m to	200m to	Total or	Margin
3rd	8	Geegees Martin (6)	1400m	1200m	1000m	800m	600m	400m	200m	WP	Average	
		Position in running (margin)	-	7(4.4)	7(6.2)	7(6.3)	7(7.6)	8(9.6)	7(8.0)	3(4.8)		4.00
		Sectional time (s)	17.12	11.57	11.85	12.41	12.64	12.51	12.45	12.59		
		Cumulative time (s)	103.13	86.01	74.45	62.60	50.19	37.55	25.04	12.59	1:43.13	
		Speed (m/s)	11.68	17.29	16.88	16.12	15.82	15.99	16.06	15.89	15.51	
		Stride length (m)	5.06	7.27	7.26	7.05	6.95	6.73	6.48	6.65	6.60	
		Stride duration (s)	0.424	0.420	0.430	0.437	0.439	0.421	0.403	0.418	0.425	
		Stride efficiency (%)	39.98	82.60	82.41	77.68	75.41	70.71	65.55	69.05	68.05	
		Stride count	39.54	27.51	27.54	28.37	28.79	29.73	30.88	30.09	242.45	





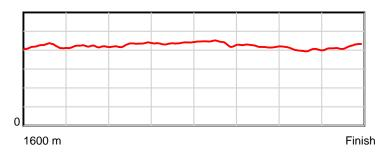


1600 m

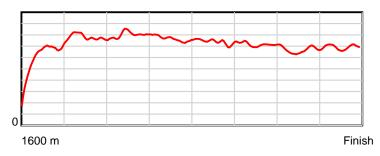
Finish

0.6 s

Stride duration



100 % Stride efficiency



Note: Horizontal distance axis grid lines are 200m furlongs.

Disclaimer.

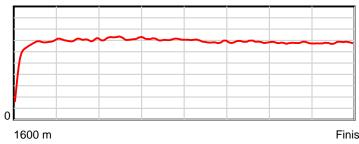




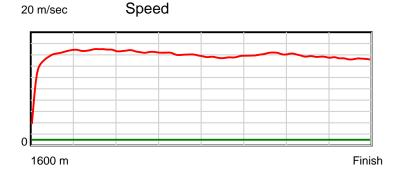
#### November 17, 2013, Race 5, MDN/CL1-SW, Distance 1600m, Elwick Course Proper - Offset 5m

Result	TAB no.	Horse (Barrier)	1600 to	1400m to	1200m to	1000m to	800m to	600m to	400m to	200m to	Total or	Margin
4th	1	Seven Mile Kin (2)	1400m	1200m	1000m	800m	600m	400m	200m	WP	Average	
		Position in running (margin)	-	5(3.0)	5(3.0)	6(3.6)	6(4.6)	6(7.5)	4(6.7)	4(5.9)		7.00
		Sectional time (s)	16.84	11.26	11.93	12.38	12.78	12.63	12.86	13.04		
		Cumulative time (s)	103.72	86.88	75.62	63.70	51.32	38.54	25.91	13.04	1:43.72	
		Speed (m/s)	11.88	17.76	16.76	16.16	15.65	15.84	15.55	15.34	15.43	
		Stride length (m)	5.18	7.41	7.27	7.10	6.93	6.74	6.68	6.78	6.69	
		Stride duration (s)	0.426	0.417	0.434	0.439	0.443	0.426	0.429	0.442	0.434	
		Stride efficiency (%)	41.89	85.92	82.65	78.77	75.09	70.95	69.66	71.90	69.89	
		Stride count	38.63	26.97	27.50	28.17	28.85	29.68	29.96	29.49	239.25	



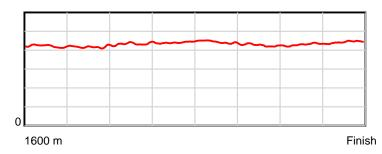




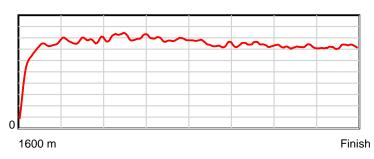




Stride duration







Note: Horizontal distance axis grid lines are 200m furlongs.

Disclaimer.

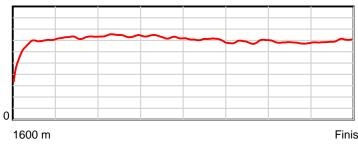


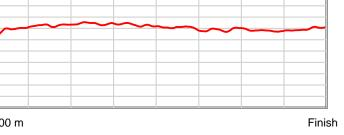


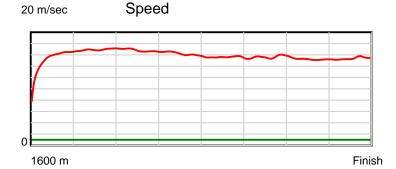
### November 17, 2013, Race 5, MDN/CL1-SW, Distance 1600m, Elwick Course Proper - Offset 5m

Result	TAB no.	Horse (Barrier)	1600 to	1400m to	1200m to	1000m to	800m to	600m to	400m to	200m to	Total or	Margin
5th	5	Make Us Richo (1)	1400m	1200m	1000m	800m	600m	400m	200m	WP	Average	
		Position in running (margin)	-	3(1.2)	4(2.9)	5(3.1)	5(4.1)	5(6.7)	5(6.9)	5(7.7)		10.50
		Sectional time (s)	16.98	11.54	11.87	12.36	12.75	12.80	13.12	13.01		
		Cumulative time (s)	104.42	87.44	75.90	64.03	51.67	38.92	26.13	13.01	1:44.42	
		Speed (m/s)	11.78	17.33	16.85	16.18	15.69	15.62	15.24	15.37	15.32	
		Stride length (m)	5.29	7.45	7.46	7.30	7.09	6.88	6.81	6.96	6.83	
		Stride duration (s)	0.428	0.430	0.443	0.451	0.452	0.440	0.446	0.453	0.446	
		Stride efficiency (%)	43.72	86.68	86.90	83.23	78.49	74.05	72.39	75.62	72.88	
		Stride count	37.81	26.85	26.82	27.40	28.22	29.05	29.39	28.75	234.29	



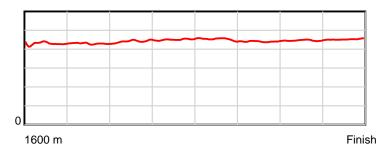




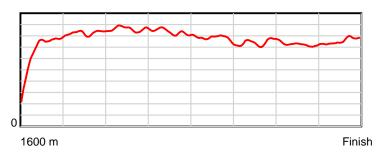




Stride duration



Stride efficiency 100 %



Note: Horizontal distance axis grid lines are 200m furlongs.

Disclaimer.

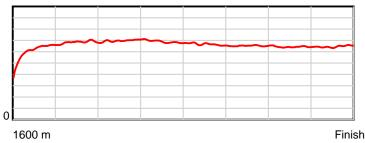




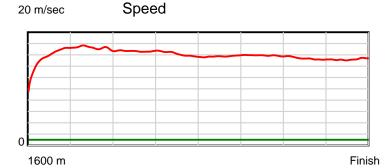
#### November 17, 2013, Race 5, MDN/CL1-SW, Distance 1600m, Elwick Course Proper - Offset 5m

Result	TAB no.	Horse (Barrier)	1600 to	1400m to	1200m to	1000m to	800m to	600m to	400m to	200m to	Total or	Margin
6th	9	Knots And Cros (5)	1400m	1200m	1000m	800m	600m	400m	200m	WP	Average	
		Position in running (margin)	-	2(1.1)	3(1.7)	4(1.8)	4(2.9)	4(5.6)	6(7.2)	6(7.7)		10.60
		Sectional time (s)	16.89	11.36	11.84	12.39	12.74	13.05	13.07	13.10		
		Cumulative time (s)	104.44	87.55	76.20	64.35	51.96	39.22	26.17	13.10	1:44.44	
		Speed (m/s)	11.84	17.61	16.89	16.14	15.70	15.33	15.30	15.27	15.32	
		Stride length (m)	4.86	6.99	7.08	6.90	6.62	6.29	6.40	6.48	6.37	
		Stride duration (s)	0.391	0.397	0.419	0.428	0.422	0.410	0.418	0.425	0.416	
		Stride efficiency (%)	36.96	76.41	78.27	74.42	68.56	61.76	63.98	65.67	63.46	
		Stride count	41.13	28.60	28.26	28.98	30.19	31.81	31.26	30.85	251.08	



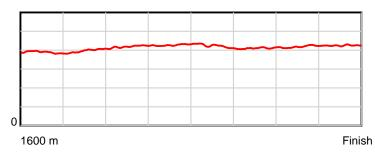




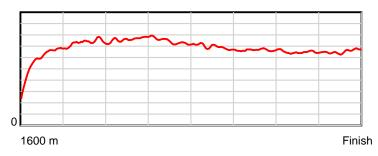




Stride duration







Note: Horizontal distance axis grid lines are 200m furlongs.

Disclaimer.

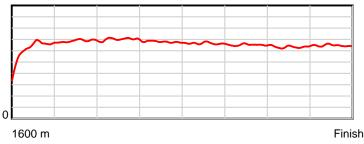





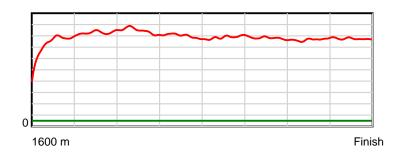
#### November 17, 2013, Race 5, MDN/CL1-SW, Distance 1600m, Elwick Course Proper - Offset 5m

Result	TAB no.	Horse (Barrier)	1600 to	1400m to	1200m to	1000m to	800m to	600m to	400m to	200m to	Total or	Margin
7th	4	Keep Racing (7)	1400m	1200m	1000m	800m	600m	400m	200m	WP	Average	
		Position in running (margin)	-	8(4.4)	8(7.0)	8(7.5)	8(8.4)	7(8.9)	8(9.2)	7(10.5)		11.00
		Sectional time (s)	17.33	11.69	11.90	12.36	12.40	12.81	13.20	12.82		
		Cumulative time (s)	104.52	87.19	75.50	63.59	51.24	38.84	26.03	12.82	1:44.52	
		Speed (m/s)	11.54	17.11	16.81	16.18	16.13	15.61	15.15	15.60	15.31	
		Stride length (m)	5.02	7.07	6.99	6.88	6.80	6.52	6.25	6.49	6.43	
		Stride duration (s)	0.419	0.413	0.416	0.425	0.421	0.417	0.413	0.416	0.420	
		Stride efficiency (%)	39.35	78.09	76.38	73.87	72.16	66.36	61.07	65.92	64.66	
		Stride count	39.85	28.29	28.61	29.09	29.43	30.69	31.99	30.79	248.74	



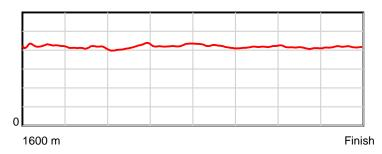




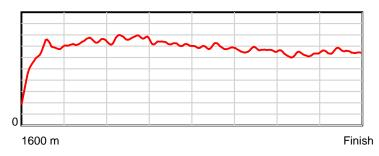


0.6 s

Stride duration



Stride efficiency 100 %



Note: Horizontal distance axis grid lines are 200m furlongs.

Disclaimer.

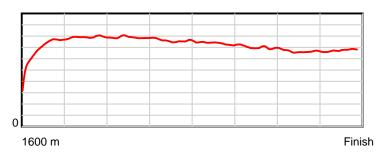


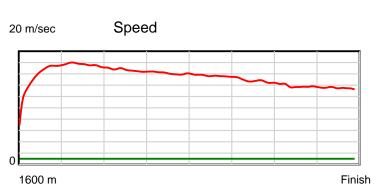


### November 17, 2013, Race 5, MDN/CL1-SW, Distance 1600m, Elwick Course Proper - Offset 5m

Result	TAB no.	Horse (Barrier)	1600 to	1400m to	1200m to	1000m to	800m to	600m to	400m to	200m to	Total or	Margin
8th	2	Trevor (8)	1400m	1200m	1000m	800m	600m	400m	200m	WP	Average	
		Position in running (margin)	-	4(2.2)	1(0.0)	1(0.0)	2(0.3)	2(1.0)	3(5.6)	8(13.8)		26.80
		Sectional time (s)	17.99	10.90	11.82	12.25	12.42	13.54	14.36	14.49		
		Cumulative time (s)	107.78	89.79	78.89	67.06	54.81	42.39	28.85	14.49	1:47.78	
		Speed (m/s)	11.12	18.35	16.92	16.33	16.10	14.77	13.93	13.80	14.85	
		Stride length (m)	5.54	8.25	8.01	7.70	7.56	6.99	6.70	6.88	7.10	
		Stride duration (s)	0.448	0.450	0.473	0.472	0.469	0.473	0.481	0.499	0.478	
		Stride efficiency (%)	47.98	106.27	100.19	92.64	89.30	76.43	70.07	73.97	78.81	
		Stride count	36.09	24.25	24.98	25.98	26.46	28.60	29.87	29.07	225.30	

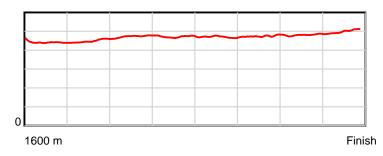




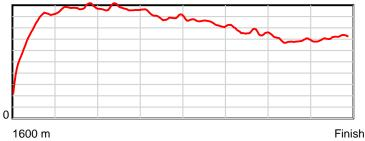


0.6 s

Stride duration



100 %Stride efficiency



Note: Horizontal distance axis grid lines are 200m furlongs.

Disclaimer.