



Race Results

Devonport Racing Club, Devonport Synthetic, July 06, 2014

Compilation date: July 7, 2014, 12:53:35 PM (EST)

Copyright © 2014 Tasracing Pty Ltd. All rights reserved.

Trademarks.

StrideMASTER is a registered trademark of Thoroughbred Ratings Pty Ltd.

Disclaimer.

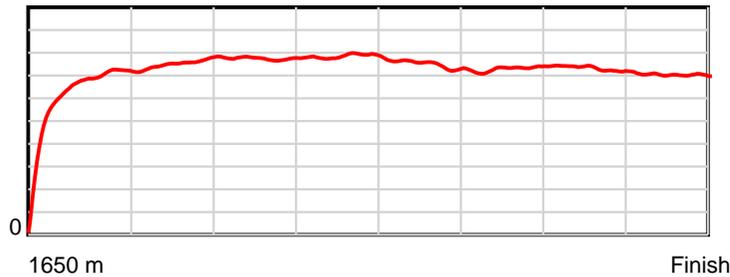
Tasracing Pty Ltd and Thoroughbred Ratings Pty Ltd accepts no responsibility for the completeness or accuracy of any of the information contained herein, and makes no representations about its suitability for any particular purpose. Users should make their own judgements about those matters and/or seek independent advice. You assume all risks associated with use of the data provided on this page.

Race Results

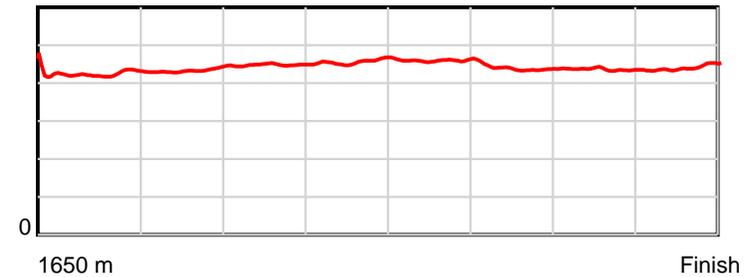
July 06, 2014, Race 8, OPN HCP, Distance 1650m, Spreyton - Offset 0m

Result	TAB no.	Horse (Barrier)	1650 to	1600m to	1400m to	1200m to	1000m to	800m to	600m to	400m to	200m to	Total or	Margin
1st	8	Blacko (7)	1600m	1400m	1200m	1000m	800m	600m	400m	200m	WP	Average	
		Position in running (margin)	-	1(0.0)	5(1.8)	6(3.5)	4(2.8)	6(3.4)	7(3.5)	4(1.0)	3(0.3)		0.00
		Sectional time (s)	-54.30	12.29	11.51	11.57	11.73	12.58	12.81	12.11	12.62		
		Cumulative time (s)	42.91	97.21	84.93	73.42	61.85	50.12	37.54	24.73	12.62	0:42.91	
		Speed (m/s)	-0.92	16.27	17.38	17.29	17.05	15.90	15.61	16.52	15.85	38.45	
		Stride length (m)	3.76	6.91	7.53	7.74	7.79	7.30	6.85	7.19	7.01	7.07	
		Stride duration (s)	0.428	0.424	0.433	0.448	0.457	0.459	0.439	0.435	0.443	0.184	
		Stride efficiency (%)	22.05	74.57	88.64	93.59	94.71	83.32	73.23	80.85	76.87	78.18	
		Stride count	13.31	28.95	26.55	25.84	25.69	27.39	29.22	27.80	28.52	233.27	

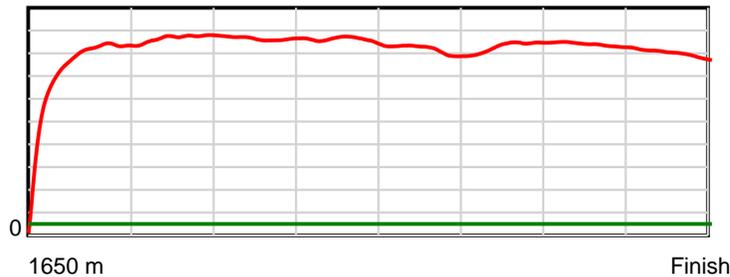
10 m Stride length



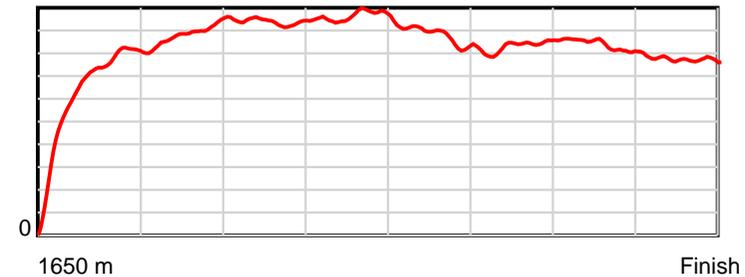
0.6 s Stride duration



20 m/sec Speed



100 % Stride efficiency



Note: Horizontal distance axis grid lines are 200m furlongs.

Disclaimer.

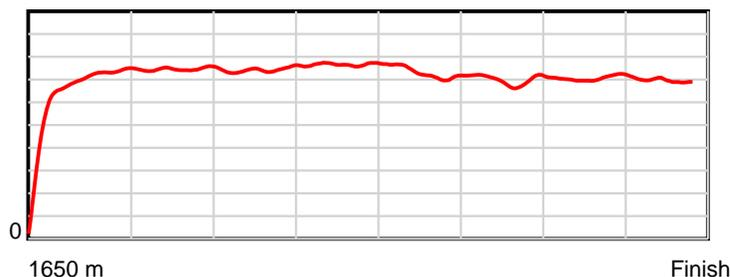
Tasracing Pty Ltd and Thoroughbred Ratings Pty Ltd accepts no responsibility for the completeness or accuracy of any of the information contained herein, and makes no representations about its suitability for any particular purpose. Users should make their own judgements about those matters and/or seek independent advice. You assume all risks associated with use of the data provided on this page.

Race Results

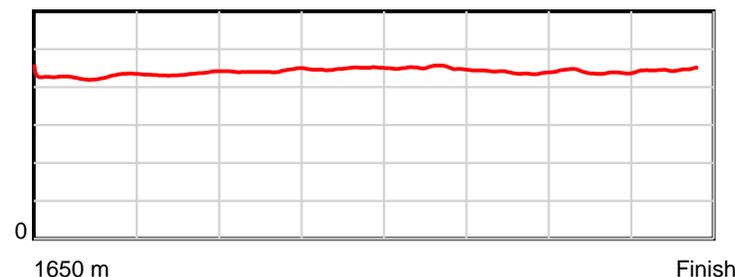
July 06, 2014, Race 8, OPN HCP, Distance 1650m, Spreyton - Offset 0m

Result	TAB no.	Horse (Barrier)	1650 to	1600m to	1400m to	1200m to	1000m to	800m to	600m to	400m to	200m to	Total or	Margin
2nd	3	Royal Miswaki (2)	1600m	1400m	1200m	1000m	800m	600m	400m	200m	WP	Average	
		Position in running (margin)	-	3(3.7)	1(0.0)	5(3.1)	6(4.0)	5(3.3)	5(3.1)	5(1.6)	1(0.0)		0.20
		Sectional time (s)	-53.46	11.37	11.72	11.85	11.51	12.53	12.98	11.96	12.46		
		Cumulative time (s)	42.93	96.39	85.01	73.29	61.44	49.93	37.40	24.42	12.46	0:42.93	
		Speed (m/s)	-0.94	17.59	17.06	16.88	17.38	15.96	15.41	16.72	16.05	38.44	
		Stride length (m)	3.61	7.51	7.41	7.44	7.80	7.20	6.77	7.36	7.14	7.10	
		Stride duration (s)	0.451	0.427	0.434	0.441	0.449	0.451	0.440	0.440	0.445	0.185	
		Stride efficiency (%)	20.34	88.12	85.80	86.58	95.07	80.98	71.67	84.64	79.76	78.72	
		Stride count	13.86	26.63	26.99	26.87	25.64	27.78	29.53	27.18	27.99	232.47	

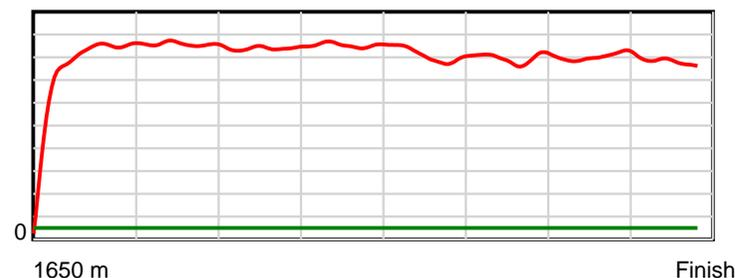
10 m Stride length



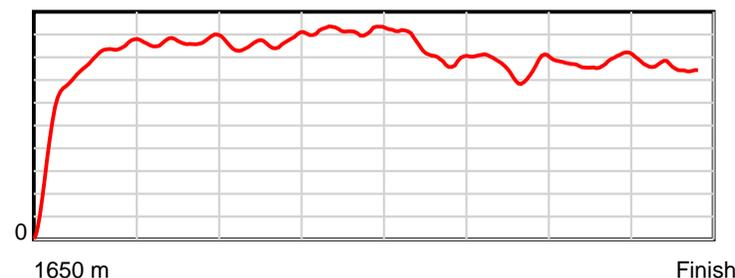
0.6 s Stride duration



20 m/sec Speed



100 % Stride efficiency



Note: Horizontal distance axis grid lines are 200m furlongs.

Disclaimer.

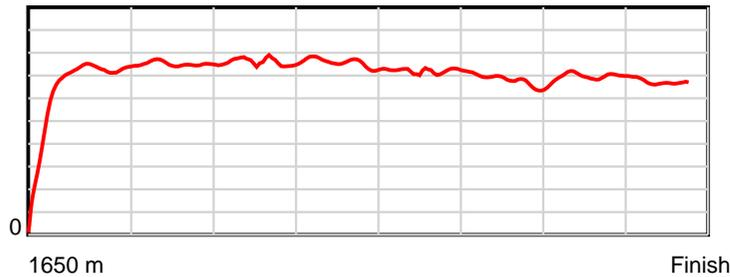
Tasracing Pty Ltd and Thoroughbred Ratings Pty Ltd accepts no responsibility for the completeness or accuracy of any of the information contained herein, and makes no representations about its suitability for any particular purpose. Users should make their own judgements about those matters and/or seek independent advice. You assume all risks associated with use of the data provided on this page.

Race Results

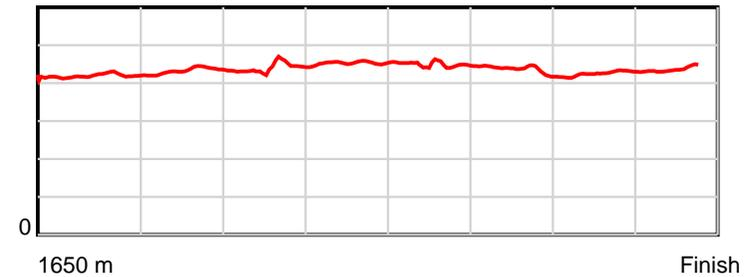
July 06, 2014, Race 8, OPN HCP, Distance 1650m, Spreyton - Offset 0m

Result	TAB no.	Horse (Barrier)	1650 to	1600m to	1400m to	1200m to	1000m to	800m to	600m to	400m to	200m to	Total or	Margin
3rd	5	Hell Strong (1)	1600m	1400m	1200m	1000m	800m	600m	400m	200m	WP	Average	
		Position in running (margin)	-	5(8.6)	3(0.6)	2(1.1)	3(1.1)	3(2.4)	4(2.3)	6(1.8)	7(1.4)		0.60
		Sectional time (s)	-52.96	10.66	11.30	11.68	11.85	12.54	13.17	12.14	12.57		
		Cumulative time (s)	42.96	95.92	85.26	73.96	62.28	50.42	37.88	24.72	12.57	0:42.96	
		Speed (m/s)	-0.94	18.76	17.70	17.12	16.88	15.95	15.19	16.47	15.91	38.41	
		Stride length (m)	2.92	7.86	7.61	7.09	7.62	6.98	6.70	6.96	6.92	6.89	
		Stride duration (s)	0.416	0.419	0.430	0.414	0.452	0.438	0.441	0.423	0.435	0.179	
		Stride efficiency (%)	13.32	96.65	90.47	78.66	90.78	76.24	70.15	75.77	74.77	74.24	
		Stride count	17.13	25.43	26.28	28.19	26.24	28.63	29.85	28.72	28.91	239.38	

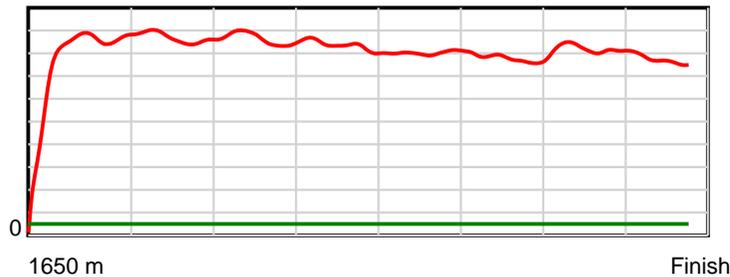
10 m Stride length



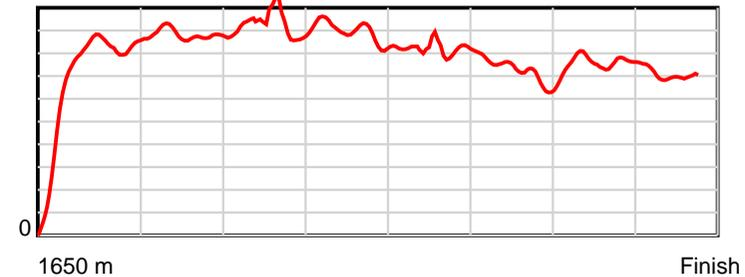
0.6 s Stride duration



20 m/sec Speed



100 % Stride efficiency



Note: Horizontal distance axis grid lines are 200m furlongs.

Disclaimer.

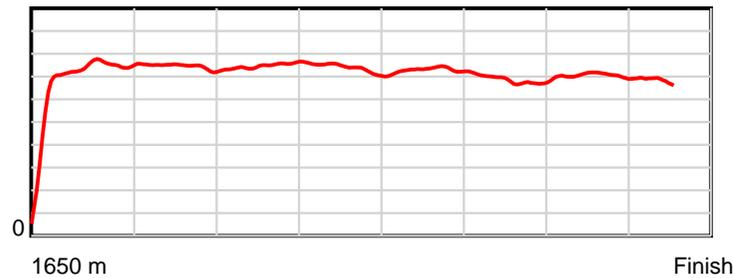
Tasracing Pty Ltd and Thoroughbred Ratings Pty Ltd accepts no responsibility for the completeness or accuracy of any of the information contained herein, and makes no representations about its suitability for any particular purpose. Users should make their own judgements about those matters and/or seek independent advice. You assume all risks associated with use of the data provided on this page.

Race Results

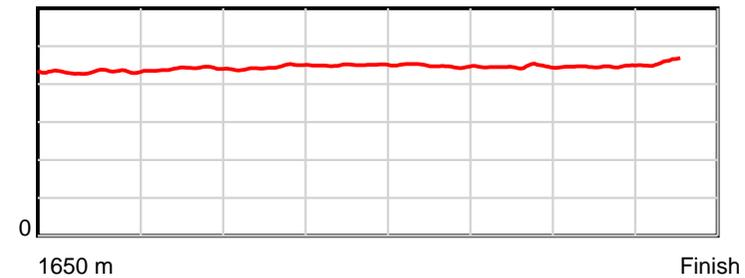
July 06, 2014, Race 8, OPN HCP, Distance 1650m, Spreyton - Offset 0m

Result	TAB no.	Horse (Barrier)	1650 to	1600m to	1400m to	1200m to	1000m to	800m to	600m to	400m to	200m to	Total or	Margin
4th	2	Makes Cents (4)	1600m	1400m	1200m	1000m	800m	600m	400m	200m	WP	Average	
		Position in running (margin)	-	7(14.6)	4(1.0)	1(0.0)	2(0.2)	2(1.0)	2(0.9)	3(0.9)	5(0.9)		2.00
		Sectional time (s)	-52.07	9.74	11.04	11.73	11.76	12.54	13.24	12.22	12.86		
		Cumulative time (s)	43.07	95.14	85.40	74.36	62.63	50.87	38.33	25.08	12.86	0:43.07	
		Speed (m/s)	-0.96	20.53	18.12	17.05	17.01	15.95	15.11	16.37	15.55	38.31	
		Stride length (m)	3.36	8.88	7.92	7.53	7.65	7.18	6.72	7.31	7.07	7.22	
		Stride duration (s)	0.550	0.432	0.437	0.442	0.450	0.450	0.445	0.447	0.455	0.188	
		Stride efficiency (%)	17.66	123.08	97.96	88.63	91.54	80.55	70.47	83.43	78.11	81.37	
		Stride count	14.87	22.54	25.26	26.56	26.13	27.86	29.78	27.37	28.29	228.66	

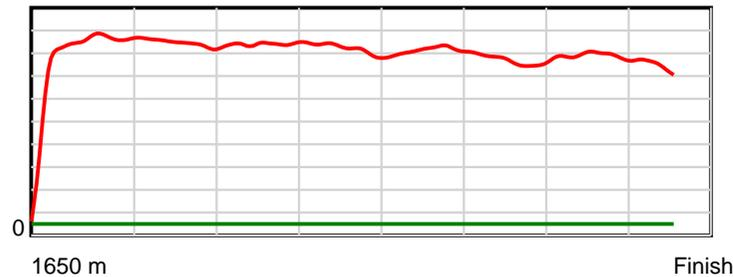
10 m Stride length



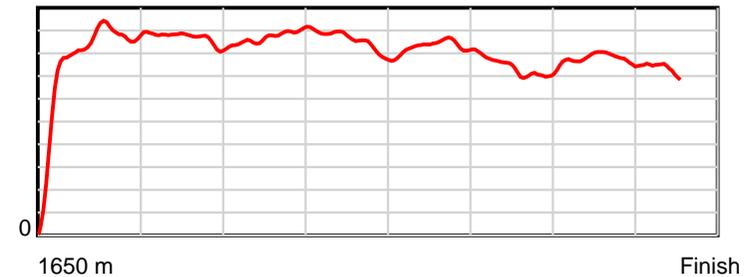
0.6 s Stride duration



20 m/sec Speed



100 % Stride efficiency



Note: Horizontal distance axis grid lines are 200m furlongs.

Disclaimer.

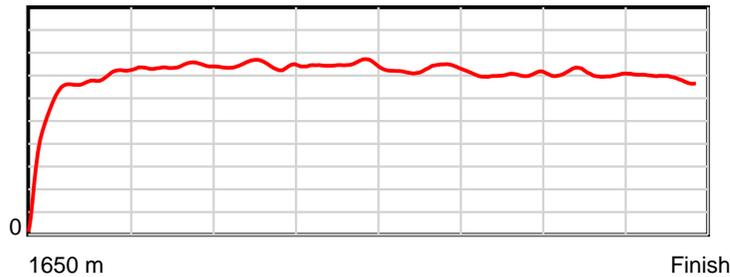
Tasracing Pty Ltd and Thoroughbred Ratings Pty Ltd accepts no responsibility for the completeness or accuracy of any of the information contained herein, and makes no representations about its suitability for any particular purpose. Users should make their own judgements about those matters and/or seek independent advice. You assume all risks associated with use of the data provided on this page.

Race Results

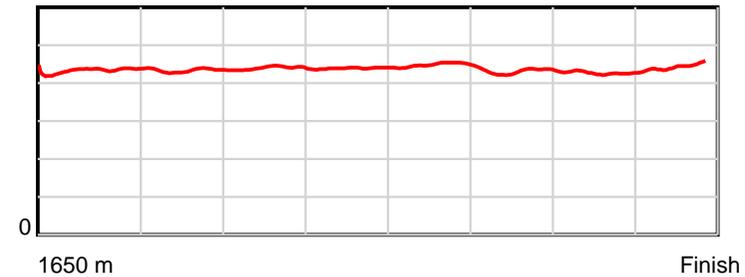
July 06, 2014, Race 8, OPN HCP, Distance 1650m, Spreyton - Offset 0m

Result	TAB no.	Horse (Barrier)	1650 to	1600m to	1400m to	1200m to	1000m to	800m to	600m to	400m to	200m to	Total or	Margin
5th	9	Super Broadban... (8)	1600m	1400m	1200m	1000m	800m	600m	400m	200m	WP	Average	
		Position in running (margin)	-	2(3.1)	7(4.2)	8(7.3)	8(7.9)	8(7.0)	8(5.3)	7(2.7)	4(0.5)		2.20
		Sectional time (s)	-53.95	12.18	11.73	11.80	11.48	12.27	12.81	11.84	12.92		
		Cumulative time (s)	43.08	97.03	84.85	73.13	61.33	49.85	37.58	24.76	12.92	0:43.08	
		Speed (m/s)	-0.93	16.42	17.05	16.95	17.42	16.30	15.61	16.89	15.48	38.30	
		Stride length (m)	3.35	7.14	7.40	7.45	7.64	7.29	6.76	7.21	6.85	6.96	
		Stride duration (s)	0.408	0.435	0.434	0.439	0.439	0.447	0.433	0.427	0.442	0.182	
		Stride efficiency (%)	17.57	79.75	85.67	86.67	91.23	83.00	71.50	81.17	73.23	75.79	
		Stride count	14.91	28.00	27.01	26.85	26.18	27.44	29.57	27.75	29.22	236.93	

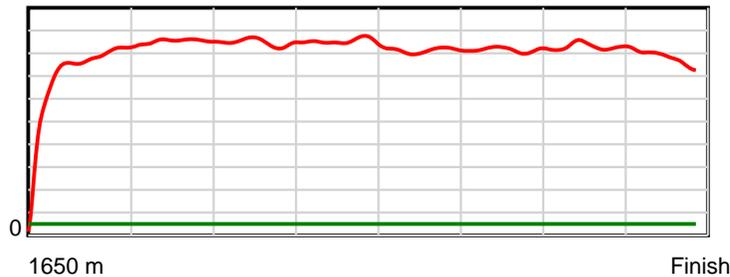
10 m Stride length



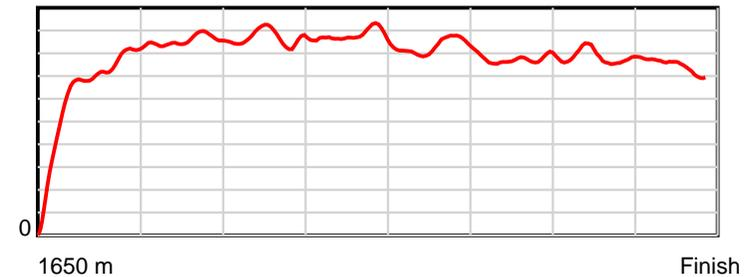
0.6 s Stride duration



20 m/sec Speed



100 % Stride efficiency



Note: Horizontal distance axis grid lines are 200m furlongs.

Disclaimer.

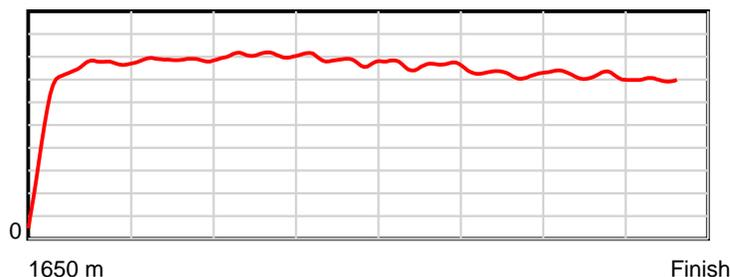
Tasracing Pty Ltd and Thoroughbred Ratings Pty Ltd accepts no responsibility for the completeness or accuracy of any of the information contained herein, and makes no representations about its suitability for any particular purpose. Users should make their own judgements about those matters and/or seek independent advice. You assume all risks associated with use of the data provided on this page.

Race Results

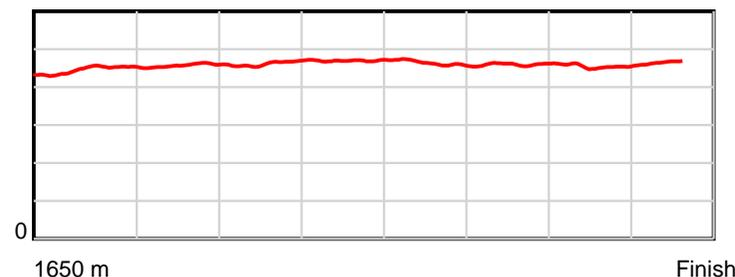
July 06, 2014, Race 8, OPN HCP, Distance 1650m, Spreyton - Offset 0m

Result	TAB no.	Horse (Barrier)	1650 to	1600m to	1400m to	1200m to	1000m to	800m to	600m to	400m to	200m to	Total or	Margin
6th	1	Jay Bee's Gee ... (6)	1600m	1400m	1200m	1000m	800m	600m	400m	200m	WP	Average	
		Position in running (margin)	-	6(11.8)	2(0.2)	3(1.6)	1(0.0)	1(0.0)	1(0.0)	2(0.2)	2(0.2)		4.10
		Sectional time (s)	-52.35	10.06	11.45	11.43	11.64	12.56	13.27	12.23	12.96		
		Cumulative time (s)	43.23	95.58	85.52	74.07	62.65	51.01	38.45	25.18	12.96	0:43.23	
		Speed (m/s)	-0.96	19.88	17.47	17.50	17.18	15.92	15.07	16.35	15.43	38.17	
		Stride length (m)	2.99	8.83	7.94	8.04	8.06	7.45	6.91	7.47	7.13	7.34	
		Stride duration (s)	0.475	0.444	0.454	0.459	0.469	0.468	0.459	0.457	0.462	0.192	
		Stride efficiency (%)	13.99	121.77	98.48	101.06	101.55	86.66	74.68	87.23	79.46	84.15	
		Stride count	16.71	22.66	25.19	24.87	24.81	26.86	28.93	26.77	28.05	224.85	

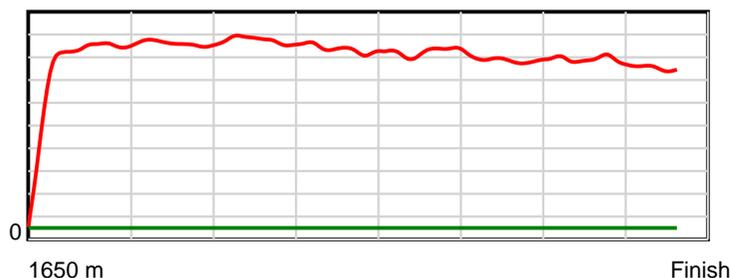
10 m Stride length



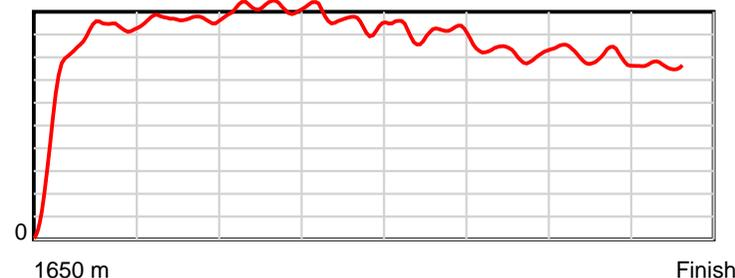
0.6 s Stride duration



20 m/sec Speed



100 % Stride efficiency



Note: Horizontal distance axis grid lines are 200m furlongs.

Disclaimer.

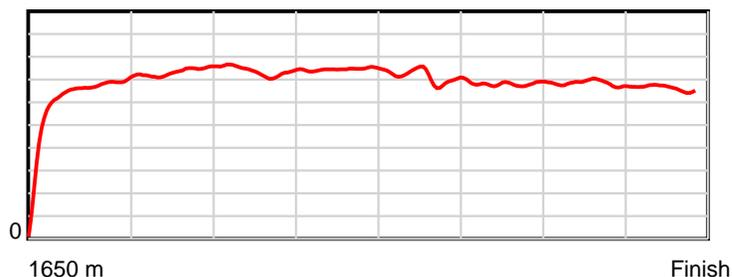
Tasracing Pty Ltd and Thoroughbred Ratings Pty Ltd accepts no responsibility for the completeness or accuracy of any of the information contained herein, and makes no representations about its suitability for any particular purpose. Users should make their own judgements about those matters and/or seek independent advice. You assume all risks associated with use of the data provided on this page.

Race Results

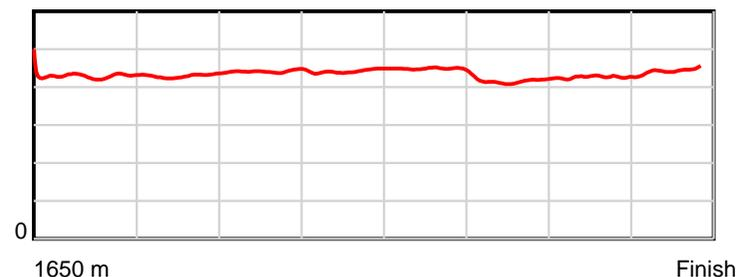
July 06, 2014, Race 8, OPN HCP, Distance 1650m, Spreyton - Offset 0m

Result	TAB no.	Horse (Barrier)	1650 to	1600m to	1400m to	1200m to	1000m to	800m to	600m to	400m to	200m to	Total or	Margin
7th	4	Unoaked (3)	1600m	1400m	1200m	1000m	800m	600m	400m	200m	WP	Average	
		Position in running (margin)	-	4(6.1)	6(3.7)	7(4.6)	5(3.9)	4(2.8)	6(3.2)	1(0.0)	6(0.9)		4.80
		Sectional time (s)	-53.23	11.59	11.36	11.58	11.44	12.63	12.71	12.38	12.85		
		Cumulative time (s)	43.29	96.52	84.94	73.58	62.00	50.56	37.93	25.22	12.85	0:43.29	
		Speed (m/s)	-0.94	17.26	17.61	17.27	17.48	15.84	15.74	16.16	15.56	38.12	
		Stride length (m)	3.34	7.41	7.56	7.61	7.72	7.11	6.59	6.88	6.89	6.95	
		Stride duration (s)	0.446	0.429	0.429	0.440	0.442	0.449	0.418	0.425	0.443	0.182	
		Stride efficiency (%)	17.46	85.78	89.26	90.42	93.07	79.01	67.76	73.88	74.19	75.59	
		Stride count	14.96	26.99	26.46	26.29	25.92	28.13	30.37	29.09	29.03	237.24	

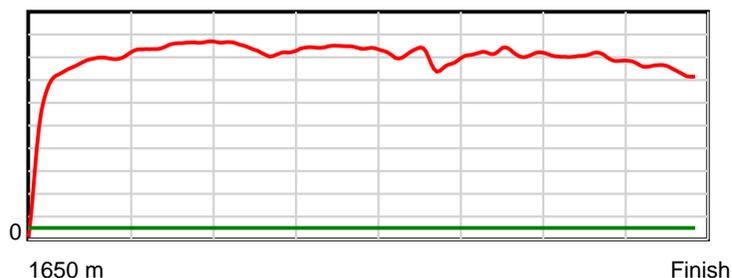
10 m Stride length



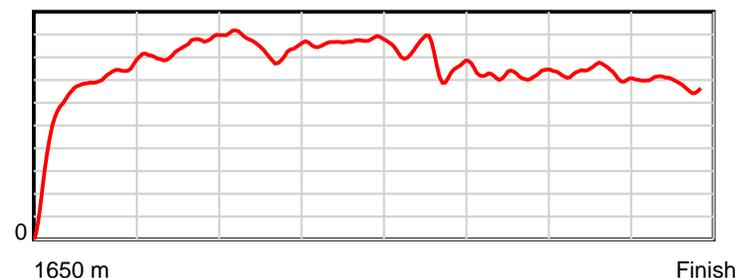
0.6 s Stride duration



20 m/sec Speed



100 % Stride efficiency



Note: Horizontal distance axis grid lines are 200m furlongs.

Disclaimer.

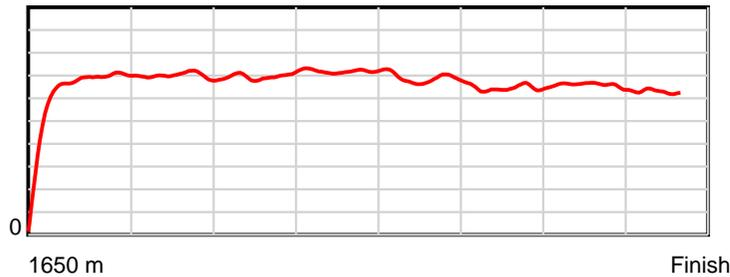
Tasracing Pty Ltd and Thoroughbred Ratings Pty Ltd accepts no responsibility for the completeness or accuracy of any of the information contained herein, and makes no representations about its suitability for any particular purpose. Users should make their own judgements about those matters and/or seek independent advice. You assume all risks associated with use of the data provided on this page.

Race Results

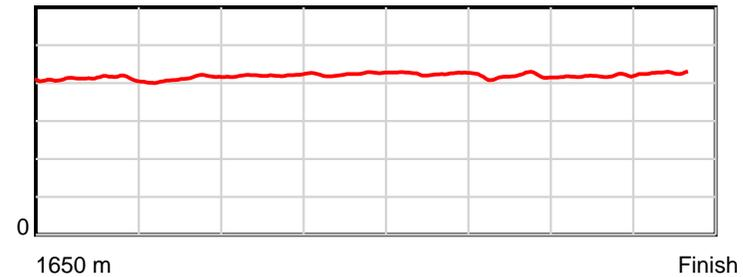
July 06, 2014, Race 8, OPN HCP, Distance 1650m, Spreyton - Offset 0m

Result	TAB no.	Horse (Barrier)	1650 to	1600m to	1400m to	1200m to	1000m to	800m to	600m to	400m to	200m to	Total or	Margin
8th	6	Moonless (5)	1600m	1400m	1200m	1000m	800m	600m	400m	200m	WP	Average	
		Position in running (margin)	-	8(15.1)	8(5.6)	4(2.3)	7(4.9)	7(4.1)	3(2.2)	8(3.4)	8(3.6)		6.90
		Sectional time (s)	-52.36	10.41	10.67	12.12	11.50	12.25	13.44	12.25	13.19		
		Cumulative time (s)	43.46	95.82	85.40	74.73	62.62	51.12	38.87	25.43	13.19	0:43.46	
		Speed (m/s)	-0.95	19.21	18.74	16.50	17.39	16.33	14.88	16.33	15.16	37.97	
		Stride length (m)	2.68	7.96	7.66	6.90	7.35	6.95	6.26	6.80	6.46	6.68	
		Stride duration (s)	0.438	0.415	0.409	0.418	0.423	0.425	0.421	0.416	0.426	0.176	
		Stride efficiency (%)	11.23	99.11	91.70	74.41	84.45	75.44	61.33	72.26	65.17	69.65	
		Stride count	18.65	25.11	26.11	28.98	27.21	28.78	31.93	29.41	30.97	247.15	

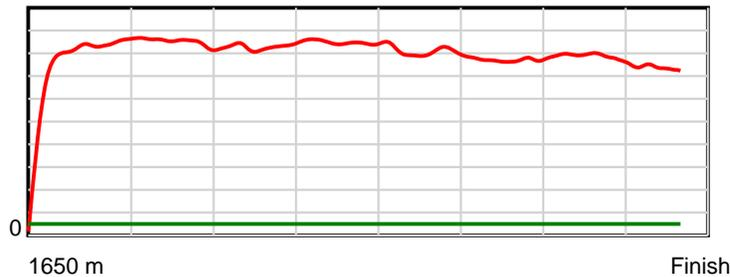
10 m Stride length



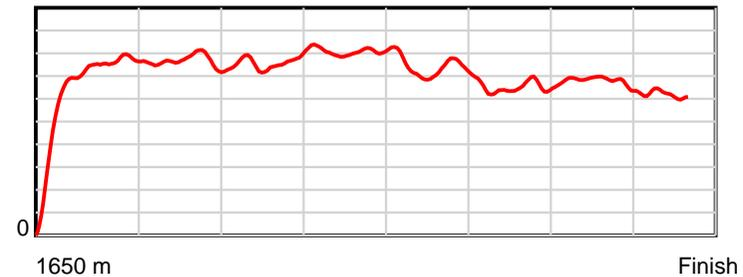
0.6 s Stride duration



20 m/sec Speed



100 % Stride efficiency



Note: Horizontal distance axis grid lines are 200m furlongs.

Disclaimer.

Tasracing Pty Ltd and Thoroughbred Ratings Pty Ltd accepts no responsibility for the completeness or accuracy of any of the information contained herein, and makes no representations about its suitability for any particular purpose. Users should make their own judgements about those matters and/or seek independent advice. You assume all risks associated with use of the data provided on this page.