



Race Results

Tasmanian Racing Club, Hobart, July 13, 2014

Compilation date: July 14, 2014, 12:48:34 PM (EST)

Copyright © 2014 Tasracing Pty Ltd. All rights reserved.

Trademarks.

StrideMASTER is a registered trademark of Thoroughbred Ratings Pty Ltd.

Disclaimer.

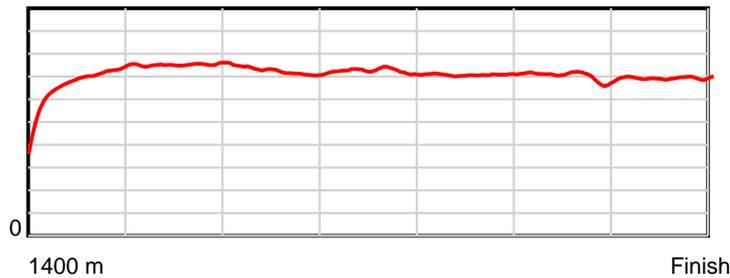
Tasracing Pty Ltd and Thoroughbred Ratings Pty Ltd accepts no responsibility for the completeness or accuracy of any of the information contained herein, and makes no representations about its suitability for any particular purpose. Users should make their own judgements about those matters and/or seek independent advice. You assume all risks associated with use of the data provided on this page.

Race Results

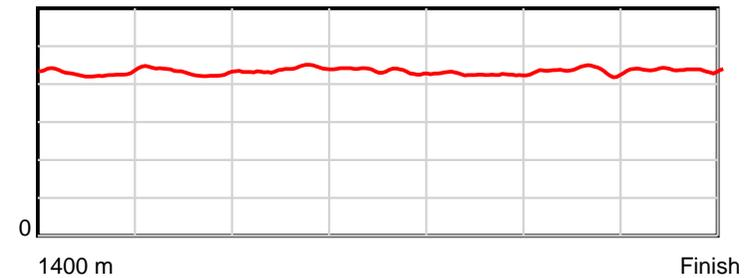
July 13, 2014, Race 4, 2UP MDN-SW, Distance 1400m, Elwick Course Proper - Offset 6m

Result	TAB no.	Horse (Barrier)	1400 to	1200m to	1000m to	800m to	600m to	400m to	200m to	Total or	Margin
1st	9	Lacey Azz (3)	1200m	1000m	800m	600m	400m	200m	WP	Average	
		Position in running (margin)	-	5(2.4)	4(2.3)	5(2.3)	3(1.1)	1(0.0)	1(0.0)		0.00
		Sectional time (s)	17.02	11.60	12.31	12.27	11.95	12.99	13.11		
		Cumulative time (s)	91.25	74.23	62.63	50.32	38.06	26.10	13.11	1:31.25	
		Speed (m/s)	11.75	17.24	16.25	16.30	16.74	15.40	15.26	15.34	
		Stride length (m)	5.19	7.40	7.13	7.06	7.11	6.70	6.67	6.67	
		Stride duration (s)	0.441	0.429	0.439	0.433	0.425	0.435	0.437	0.435	
		Stride efficiency (%)	42.04	85.64	79.49	77.97	79.05	70.19	69.47	69.52	
		Stride count	38.56	27.02	28.04	28.31	28.12	29.84	30.00	209.89	

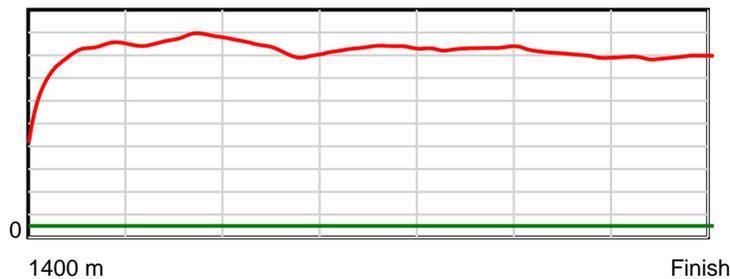
10 m Stride length



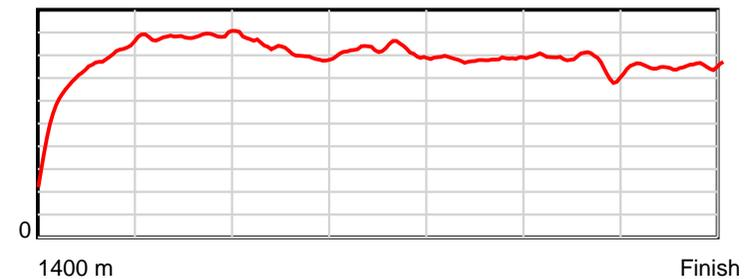
0.6 s Stride duration



20 m/sec Speed



100 % Stride efficiency



Note: Horizontal distance axis grid lines are 200m furlongs.

Disclaimer.

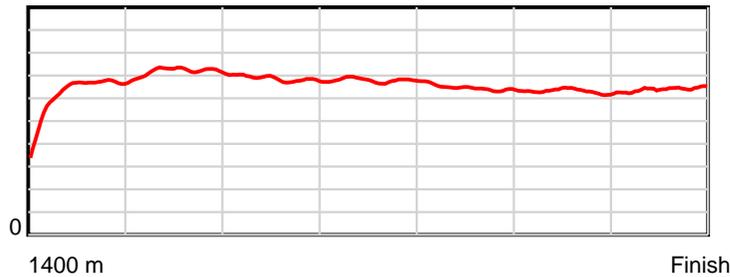
Tasracing Pty Ltd and Thoroughbred Ratings Pty Ltd accepts no responsibility for the completeness or accuracy of any of the information contained herein, and makes no representations about its suitability for any particular purpose. Users should make their own judgements about those matters and/or seek independent advice. You assume all risks associated with use of the data provided on this page.

Race Results

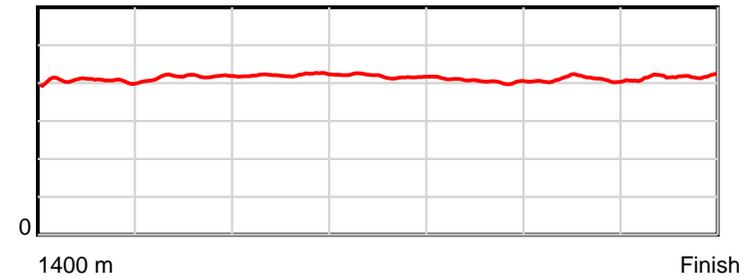
July 13, 2014, Race 4, 2UP MDN-SW, Distance 1400m, Elwick Course Proper - Offset 6m

Result	TAB no.	Horse (Barrier)	1400 to	1200m to	1000m to	800m to	600m to	400m to	200m to	Total or	Margin
2nd	10	Spirit of Nia (1)	1200m	1000m	800m	600m	400m	200m	WP	Average	
		Position in running (margin)	-	1(0.0)	1(0.0)	2(0.3)	2(0.9)	3(1.9)	2(1.4)		0.50
		Sectional time (s)	16.69	11.60	12.36	12.57	12.31	12.90	12.91		
		Cumulative time (s)	91.35	74.66	63.06	50.69	38.12	25.81	12.91	1:31.34	
		Speed (m/s)	11.98	17.24	16.18	15.91	16.25	15.50	15.49	15.33	
		Stride length (m)	5.01	7.19	6.82	6.65	6.58	6.35	6.43	6.36	
		Stride duration (s)	0.409	0.417	0.421	0.418	0.405	0.410	0.415	0.415	
		Stride efficiency (%)	39.17	80.78	72.65	69.05	67.69	63.03	64.61	63.18	
		Stride count	39.95	27.82	29.33	30.09	30.39	31.49	31.10	220.17	

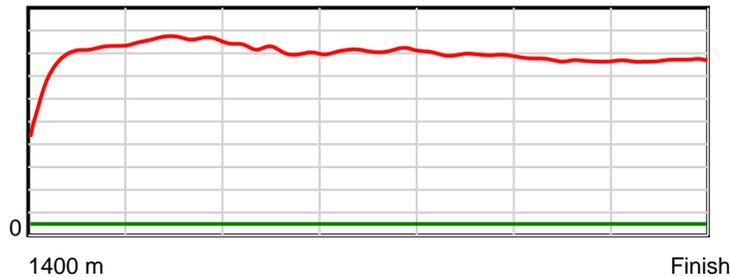
10 m Stride length



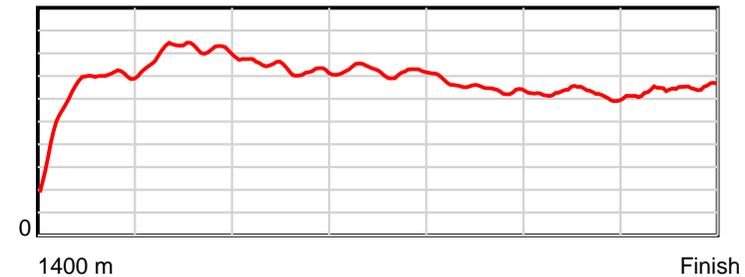
0.6 s Stride duration



20 m/sec Speed



100 % Stride efficiency



Note: Horizontal distance axis grid lines are 200m furlongs.

Disclaimer.

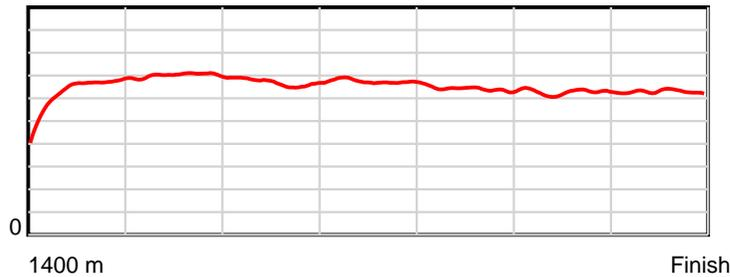
Tasracing Pty Ltd and Thoroughbred Ratings Pty Ltd accepts no responsibility for the completeness or accuracy of any of the information contained herein, and makes no representations about its suitability for any particular purpose. Users should make their own judgements about those matters and/or seek independent advice. You assume all risks associated with use of the data provided on this page.

Race Results

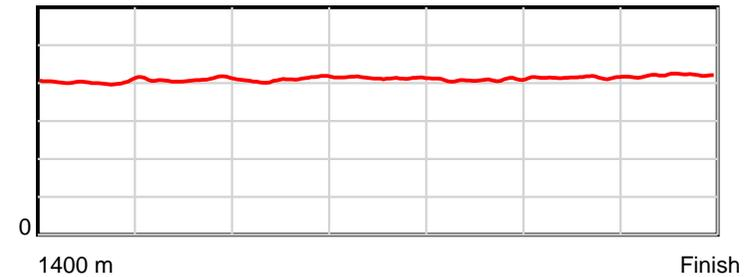
July 13, 2014, Race 4, 2UP MDN-SW, Distance 1400m, Elwick Course Proper - Offset 6m

Result	TAB no.	Horse (Barrier)	1400 to	1200m to	1000m to	800m to	600m to	400m to	200m to	Total or	Margin
3rd	11	Weekend Winner (7)	1200m	1000m	800m	600m	400m	200m	WP	Average	
		Position in running (margin)	-	6(2.5)	3(2.2)	3(1.4)	4(1.9)	6(4.6)	5(4.7)		6.00
		Sectional time (s)	17.29	11.56	12.19	12.54	12.60	13.00	13.26		
		Cumulative time (s)	92.44	75.15	63.59	51.40	38.87	26.26	13.26	1:32.44	
		Speed (m/s)	11.57	17.30	16.41	15.95	15.87	15.38	15.08	15.15	
		Stride length (m)	5.06	7.07	6.73	6.59	6.49	6.38	6.33	6.32	
		Stride duration (s)	0.427	0.409	0.410	0.413	0.409	0.415	0.420	0.417	
		Stride efficiency (%)	40.07	78.06	70.69	67.77	65.75	63.60	62.69	62.33	
		Stride count	39.50	28.30	29.74	30.37	30.83	31.35	31.58	221.67	

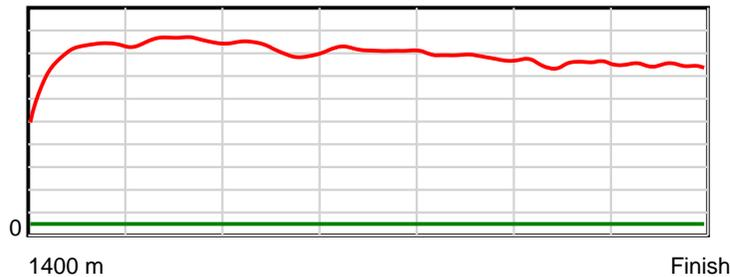
10 m Stride length



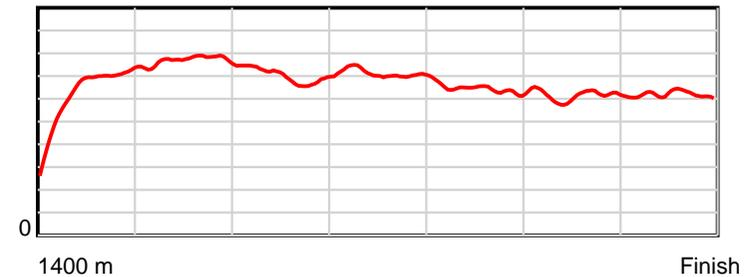
0.6 s Stride duration



20 m/sec Speed



100 % Stride efficiency



Note: Horizontal distance axis grid lines are 200m furlongs.

Disclaimer.

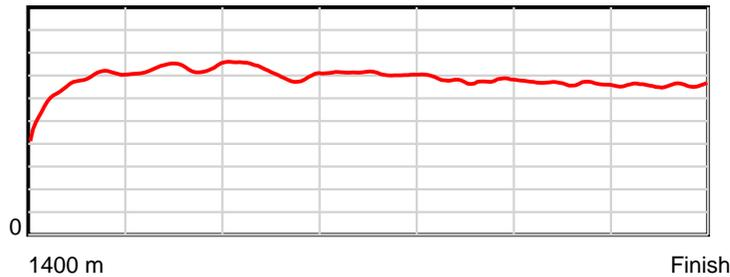
Tasracing Pty Ltd and Thoroughbred Ratings Pty Ltd accepts no responsibility for the completeness or accuracy of any of the information contained herein, and makes no representations about its suitability for any particular purpose. Users should make their own judgements about those matters and/or seek independent advice. You assume all risks associated with use of the data provided on this page.

Race Results

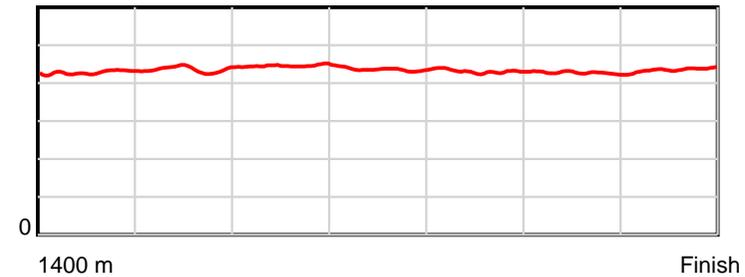
July 13, 2014, Race 4, 2UP MDN-SW, Distance 1400m, Elwick Course Proper - Offset 6m

Result	TAB no.	Horse (Barrier)	1400 to	1200m to	1000m to	800m to	600m to	400m to	200m to	Total or	Margin
4th	8	Eternal Dream (2)	1200m	1000m	800m	600m	400m	200m	WP	Average	
		Position in running (margin)	-	3(2.1)	7(3.0)	7(4.5)	7(5.3)	7(6.9)	7(5.5)		6.80
		Sectional time (s)	17.44	11.76	12.57	12.60	12.41	12.76	13.07		
		Cumulative time (s)	92.60	75.16	63.40	50.83	38.23	25.83	13.07	1:32.59	
		Speed (m/s)	11.47	17.01	15.91	15.87	16.12	15.67	15.30	15.12	
		Stride length (m)	5.04	7.43	7.09	6.91	6.94	6.69	6.68	6.59	
		Stride duration (s)	0.423	0.437	0.446	0.436	0.430	0.427	0.436	0.436	
		Stride efficiency (%)	39.68	86.17	78.59	74.69	75.20	69.91	69.69	67.87	
		Stride count	39.69	26.93	28.20	28.93	28.83	29.90	29.95	212.43	

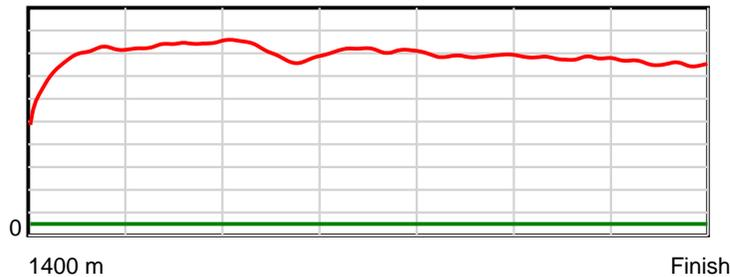
10 m Stride length



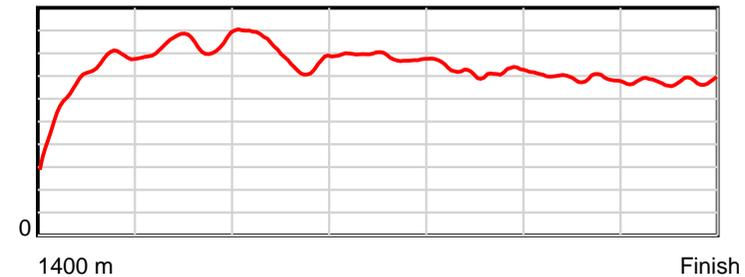
0.6 s Stride duration



20 m/sec Speed



100 % Stride efficiency



Note: Horizontal distance axis grid lines are 200m furlongs.

Disclaimer.

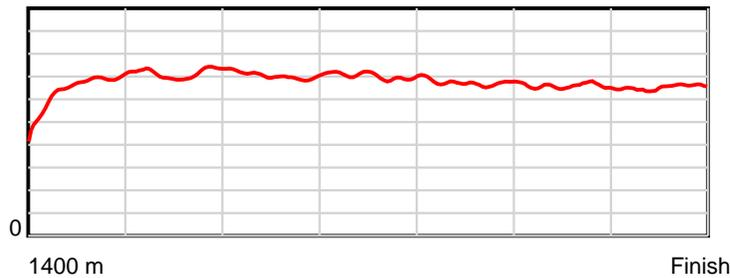
Tasracing Pty Ltd and Thoroughbred Ratings Pty Ltd accepts no responsibility for the completeness or accuracy of any of the information contained herein, and makes no representations about its suitability for any particular purpose. Users should make their own judgements about those matters and/or seek independent advice. You assume all risks associated with use of the data provided on this page.

Race Results

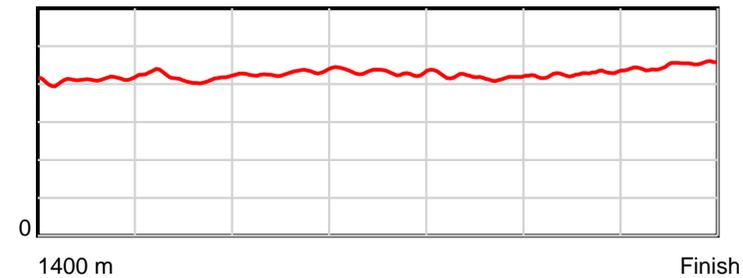
July 13, 2014, Race 4, 2UP MDN-SW, Distance 1400m, Elwick Course Proper - Offset 6m

Result	TAB no.	Horse (Barrier)	1400 to	1200m to	1000m to	800m to	600m to	400m to	200m to	Total or	Margin
5th	2	Gocarma (8)	1200m	1000m	800m	600m	400m	200m	WP	Average	
		Position in running (margin)	-	7(2.8)	5(2.3)	4(2.1)	5(2.2)	5(3.8)	3(3.7)		8.10
		Sectional time (s)	17.59	11.53	12.27	12.48	12.42	12.98	13.59		
		Cumulative time (s)	92.86	75.27	63.74	51.47	38.99	26.57	13.59	1:32.86	
		Speed (m/s)	11.37	17.35	16.30	16.03	16.10	15.41	14.72	15.08	
		Stride length (m)	5.08	7.25	7.00	6.90	6.73	6.56	6.61	6.51	
		Stride duration (s)	0.427	0.418	0.429	0.430	0.418	0.426	0.449	0.432	
		Stride efficiency (%)	40.36	82.14	76.57	74.38	70.88	67.24	68.34	66.31	
		Stride count	39.35	27.58	28.57	28.99	29.70	30.49	30.24	214.92	

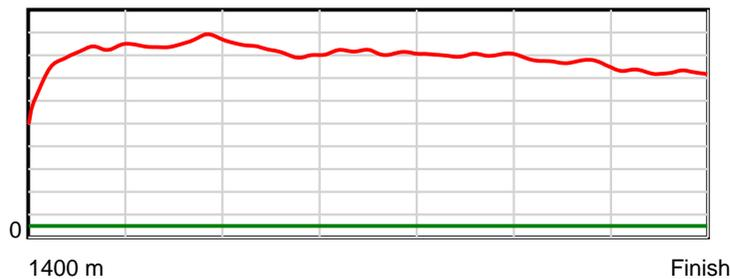
10 m Stride length



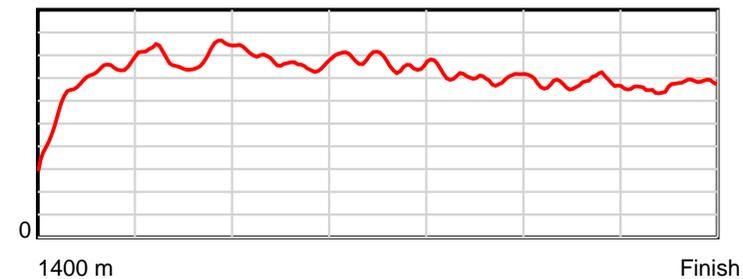
0.6 s Stride duration



20 m/sec Speed



100 % Stride efficiency



Note: Horizontal distance axis grid lines are 200m furlongs.

Disclaimer.

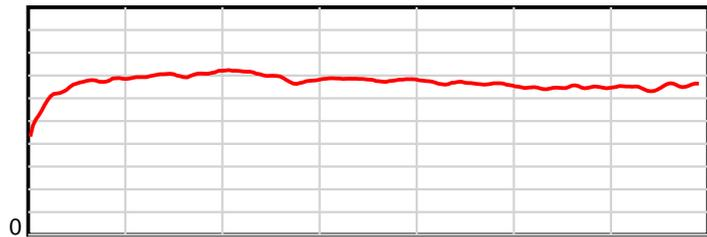
Tasracing Pty Ltd and Thoroughbred Ratings Pty Ltd accepts no responsibility for the completeness or accuracy of any of the information contained herein, and makes no representations about its suitability for any particular purpose. Users should make their own judgements about those matters and/or seek independent advice. You assume all risks associated with use of the data provided on this page.

Race Results

July 13, 2014, Race 4, 2UP MDN-SW, Distance 1400m, Elwick Course Proper - Offset 6m

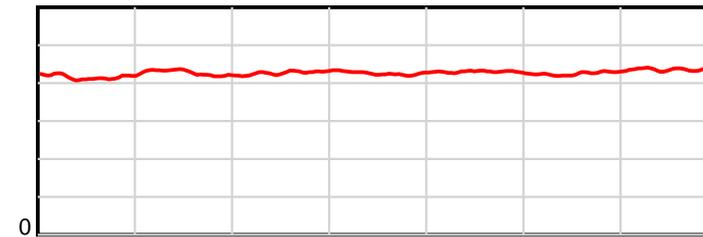
Result	TAB no.	Horse (Barrier)	1400 to	1200m to	1000m to	800m to	600m to	400m to	200m to	Total or	Margin
6th	7	Alsa Doll (4)	1200m	1000m	800m	600m	400m	200m	WP	Average	
		Position in running (margin)	-	8(5.4)	8(6.7)	8(6.5)	8(5.8)	8(7.9)	8(8.0)		9.40
		Sectional time (s)	18.00	11.83	12.27	12.36	12.49	12.99	13.19		
		Cumulative time (s)	93.13	75.13	63.31	51.04	38.68	26.18	13.19	1:33.12	
		Speed (m/s)	11.11	16.91	16.30	16.18	16.01	15.40	15.16	15.03	
		Stride length (m)	4.90	7.21	6.95	6.87	6.88	6.54	6.61	6.47	
		Stride duration (s)	0.421	0.426	0.427	0.424	0.430	0.425	0.436	0.430	
		Stride efficiency (%)	37.48	81.25	75.59	73.71	73.93	66.88	68.34	65.43	
		Stride count	40.84	27.74	28.76	29.12	29.08	30.57	30.24	216.35	

10 m Stride length



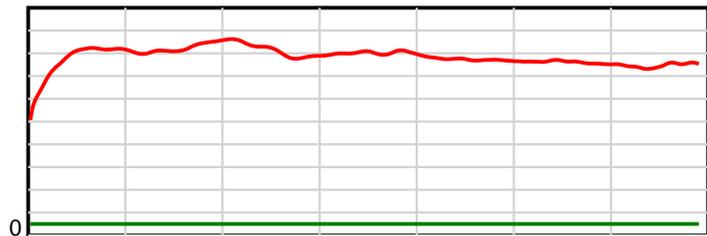
1400 m Finish

0.6 s Stride duration



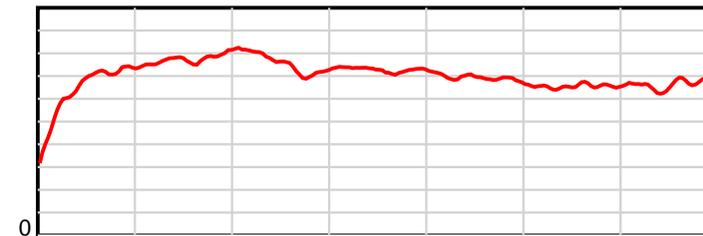
1400 m Finish

20 m/sec Speed



1400 m Finish

100 % Stride efficiency



1400 m Finish

Note: Horizontal distance axis grid lines are 200m furlongs.

Disclaimer.

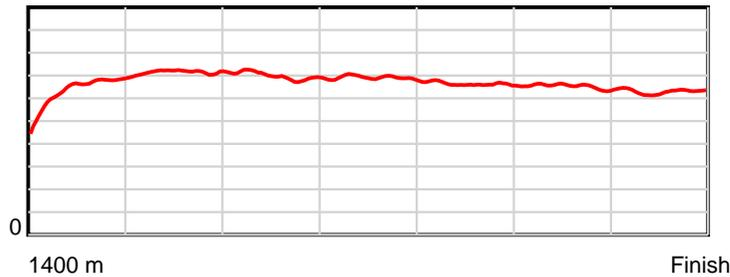
Tasracing Pty Ltd and Thoroughbred Ratings Pty Ltd accepts no responsibility for the completeness or accuracy of any of the information contained herein, and makes no representations about its suitability for any particular purpose. Users should make their own judgements about those matters and/or seek independent advice. You assume all risks associated with use of the data provided on this page.

Race Results

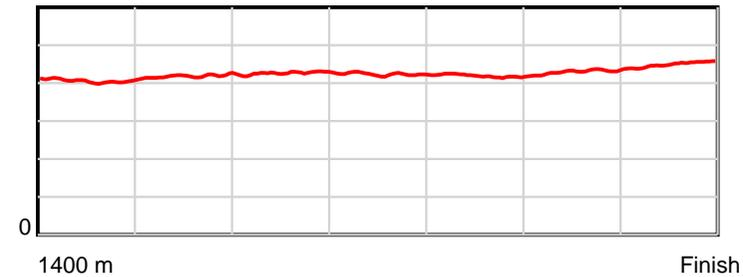
July 13, 2014, Race 4, 2UP MDN-SW, Distance 1400m, Elwick Course Proper - Offset 6m

Result	TAB no.	Horse (Barrier)	1400 to	1200m to	1000m to	800m to	600m to	400m to	200m to	Total or	Margin
7th	3	Lost My Patien... (6)	1200m	1000m	800m	600m	400m	200m	WP	Average	
		Position in running (margin)	-	2(0.6)	2(0.6)	1(0.0)	1(0.0)	4(2.7)	4(3.9)		11.40
		Sectional time (s)	17.39	11.61	12.21	12.47	12.59	13.20	14.07		
		Cumulative time (s)	93.53	76.14	64.53	52.32	39.86	27.27	14.07	1:33.53	
		Speed (m/s)	11.50	17.23	16.38	16.04	15.89	15.15	14.21	14.97	
		Stride length (m)	4.89	7.22	6.96	6.78	6.65	6.53	6.39	6.40	
		Stride duration (s)	0.405	0.419	0.425	0.423	0.418	0.431	0.450	0.427	
		Stride efficiency (%)	37.31	81.54	75.72	71.81	69.10	66.70	63.86	63.97	
		Stride count	40.93	27.69	28.73	29.50	30.08	30.61	31.28	218.82	

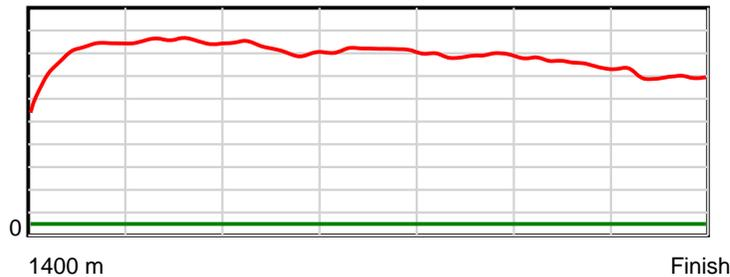
10 m Stride length



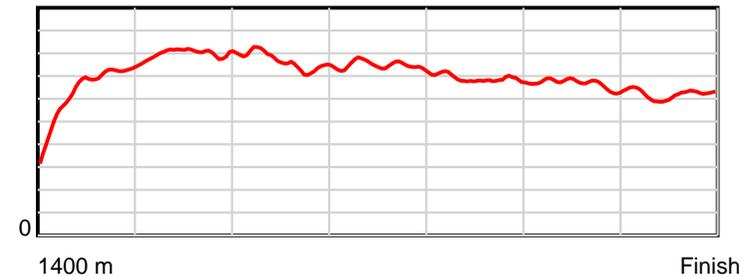
0.6 s Stride duration



20 m/sec Speed



100 % Stride efficiency



Note: Horizontal distance axis grid lines are 200m furlongs.

Disclaimer.

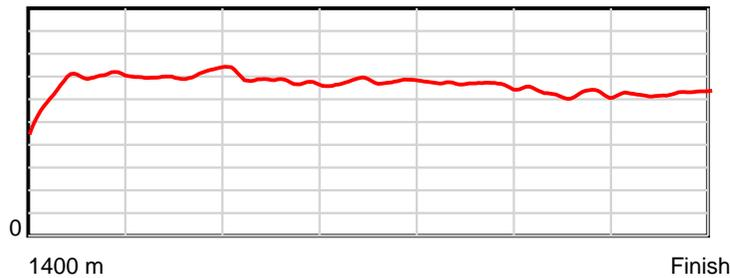
Tasracing Pty Ltd and Thoroughbred Ratings Pty Ltd accepts no responsibility for the completeness or accuracy of any of the information contained herein, and makes no representations about its suitability for any particular purpose. Users should make their own judgements about those matters and/or seek independent advice. You assume all risks associated with use of the data provided on this page.

Race Results

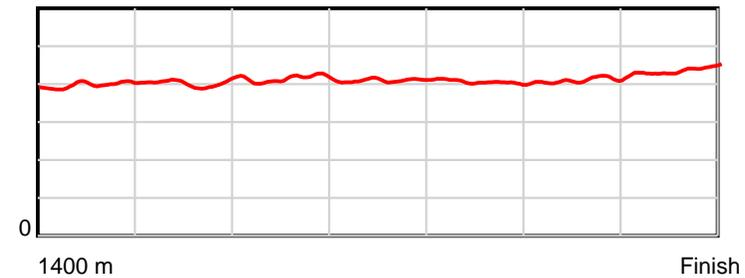
July 13, 2014, Race 4, 2UP MDN-SW, Distance 1400m, Elwick Course Proper - Offset 6m

Result	TAB no.	Horse (Barrier)	1400 to	1200m to	1000m to	800m to	600m to	400m to	200m to	Total or	Margin
8th	5	Mr Keith (5)	1200m	1000m	800m	600m	400m	200m	WP	Average	
		Position in running (margin)	-	4(2.3)	6(2.4)	6(3.3)	6(3.1)	2(1.9)	6(5.1)		15.70
		Sectional time (s)	18.12	11.61	12.48	12.43	11.94	13.52	14.33		
		Cumulative time (s)	94.43	76.31	64.70	52.22	39.79	27.84	14.33	1:34.43	
		Speed (m/s)	11.04	17.23	16.03	16.09	16.75	14.79	13.96	14.83	
		Stride length (m)	5.05	6.96	6.60	6.60	6.77	6.08	6.11	6.25	
		Stride duration (s)	0.419	0.404	0.412	0.411	0.404	0.411	0.438	0.422	
		Stride efficiency (%)	39.93	75.78	68.11	68.17	71.64	57.80	58.36	61.04	
		Stride count	39.57	28.72	30.29	30.28	29.54	32.88	32.73	224.01	

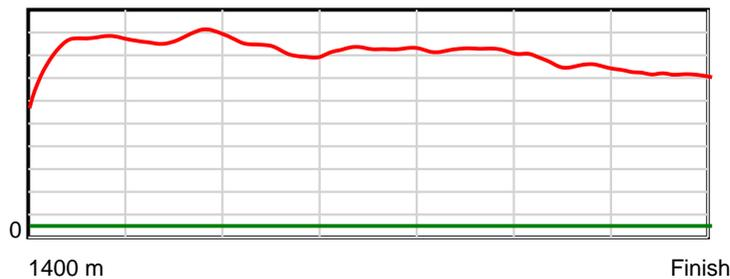
10 m Stride length



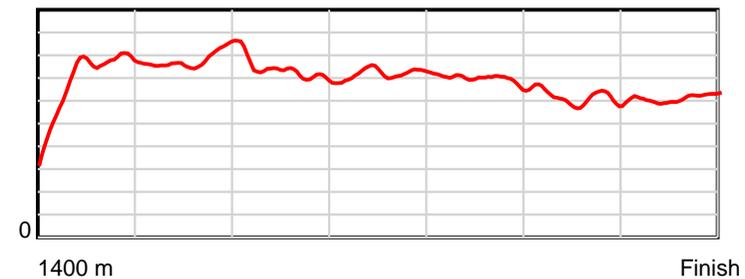
0.6 s Stride duration



20 m/sec Speed



100 % Stride efficiency



Note: Horizontal distance axis grid lines are 200m furlongs.

Disclaimer.

Tasracing Pty Ltd and Thoroughbred Ratings Pty Ltd accepts no responsibility for the completeness or accuracy of any of the information contained herein, and makes no representations about its suitability for any particular purpose. Users should make their own judgements about those matters and/or seek independent advice. You assume all risks associated with use of the data provided on this page.