



# Race Results

Devonport Racing Club, Devonport Synthetic, January 07, 2015

Compilation date: January 8, 2015, 2:28:06 PM (EST)

Copyright © 2015 Tasracing Pty Ltd. All rights reserved.

#### Trademarks.

StrideMASTER is a registered trademark of Thoroughbred Ratings Pty Ltd.

### Disclaimer.

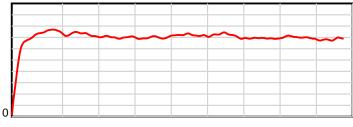




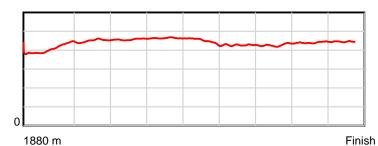


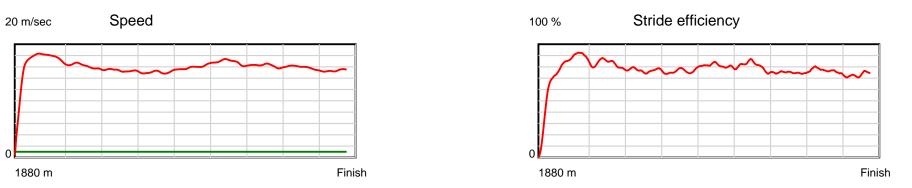
Result	TAB no.	Horse (Barrier)	1880 to	1800m to	1600m to	1400m to	1200m to	1000m to	800m to	600m to	400m to	200m to	Total or	Margin
1st	6	Lander Dollar (3)	1800m	1600m	1400m	1200m	1000m	800m	600m	400m	200m	WP	Average	
		Position in running (margin)	-	2(0.4)	1(0.0)	1(0.0)	1(0.0)	1(0.0)	1(0.0)	1(0.0)	1(0.0)	1(0.0)		0.00
		Sectional time (s)	7.48	10.82	12.28	12.79	12.98	12.37	11.83	12.88	12.33	12.81		
		Cumulative time (s)	118.57	111.09	100.27	87.99	75.20	62.22	49.85	38.02	25.14	12.81	1:58.56	
		Speed (m/s)	10.70	18.48	16.29	15.64	15.41	16.17	16.91	15.53	16.22	15.61	15.86	
		Stride length (m)	4.53	7.56	7.33	7.12	7.14	7.38	7.22	6.60	7.11	6.93	6.98	
		Stride duration (s)	0.424	0.409	0.450	0.456	0.464	0.456	0.427	0.425	0.438	0.444	0.440	
		Stride efficiency (%)	32.08	89.22	83.91	79.30	79.73	85.09	81.56	68.14	79.03	75.12	76.03	
		Stride count	17.66	26.47	27.29	28.07	28.00	27.10	27.68	30.29	28.12	28.85	269.53	

10 m Stride length 0.6 s Stride duration









Note: Horizontal distance axis grid lines are 200m furlongs.

#### Disclaimer.

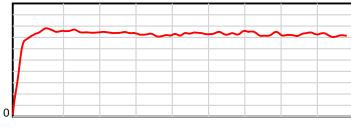




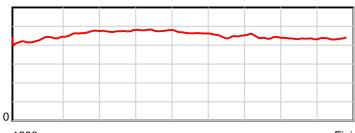


Result	TAB no.	Horse (Barrier)	1880 to	1800m to	1600m to	1400m to	1200m to	1000m to	800m to	600m to	400m to	200m to	Total or	Margin
2nd	10	Genuine Lad (5)	1800m	1600m	1400m	1200m	1000m	800m	600m	400m	200m	WP	Average	
		Position in running (margin)	-	3(0.5)	4(3.8)	4(3.6)	5(2.9)	4(3.1)	6(4.5)	6(6.6)	5(5.4)	5(3.4)		0.20
		Sectional time (s)	7.75	11.44	12.23	12.68	13.02	12.60	12.18	12.68	11.99	12.04		
		Cumulative time (s)	118.61	110.86	99.43	87.19	74.52	61.50	48.90	36.72	24.03	12.04	1:58.61	
		Speed (m/s)	10.33	17.48	16.35	15.77	15.36	15.87	16.42	15.77	16.68	16.61	15.85	
		Stride length (m)	4.25	7.52	7.56	7.47	7.35	7.42	7.38	7.02	7.26	7.22	7.13	
		Stride duration (s)	0.402	0.430	0.462	0.473	0.478	0.468	0.449	0.445	0.435	0.435	0.450	
		Stride efficiency (%)	28.17	88.39	89.20	87.19	84.37	86.08	85.05	76.98	82.46	81.48	79.44	
		Stride count	18.84	26.59	26.47	26.78	27.22	26.95	27.11	28.49	27.53	27.70	263.68	

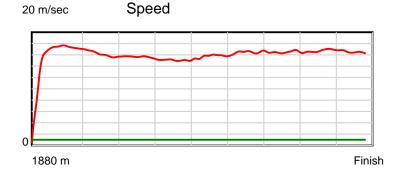
10 m Stride length 0.6 s Stride duration

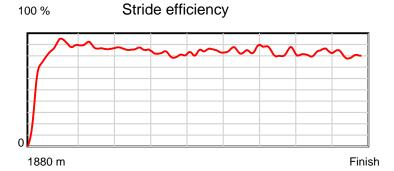












Note: Horizontal distance axis grid lines are 200m furlongs.

#### Disclaimer.

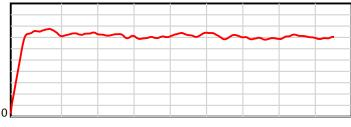




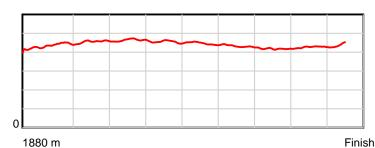


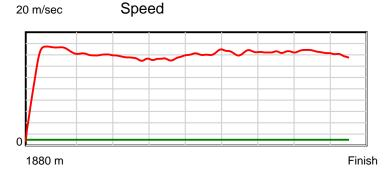
Result	TAB no.	Horse (Barrier)	1880 to	1800m to	1600m to	1400m to	1200m to	1000m to	800m to	600m to	400m to	200m to	Total or	Margin
3rd	1	Jakcorijim (6)	1800m	1600m	1400m	1200m	1000m	800m	600m	400m	200m	WP	Average	
		Position in running (margin)	-	11(18.8)	11(11.8)	5(4.2)	4(2.4)	5(3.3)	4(3.8)	5(6.0)	4(4.8)	3(2.8)		1.70
		Sectional time (s)	10.77	9.71	11.01	12.48	13.14	12.45	12.20	12.67	12.00	12.46		
		Cumulative time (s)	118.89	108.12	98.41	87.40	74.92	61.78	49.33	37.13	24.46	12.46	1:58.89	
		Speed (m/s)	7.43	20.60	18.17	16.03	15.22	16.06	16.39	15.79	16.67	16.05	15.81	
		Stride length (m)	3.25	8.94	8.17	7.38	7.01	7.27	7.18	6.67	7.03	6.98	6.97	
		Stride duration (s)	0.432	0.434	0.450	0.460	0.461	0.452	0.438	0.422	0.421	0.435	0.441	
		Stride efficiency (%)	16.48	124.94	104.25	85.00	76.88	82.58	80.58	69.43	77.14	76.16	75.98	
		Stride count	24.64	22.37	24.49	27.12	28.51	27.51	27.85	30.00	28.47	28.65	269.61	

10 m Stride length 0.6 s Stride duration











Note: Horizontal distance axis grid lines are 200m furlongs.

#### Disclaimer.

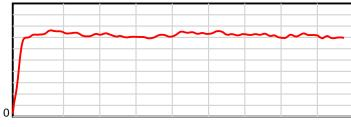




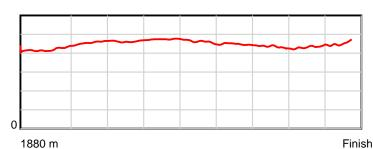


Result	TAB no.	Horse (Barrier)	1880 to	1800m to	1600m to	1400m to	1200m to	1000m to	800m to	600m to	400m to	200m to	Total or	Margin
4th	7	At the Weekend (1)	1800m	1600m	1400m	1200m	1000m	800m	600m	400m	200m	WP	Average	
		Position in running (margin)	-	8(3.6)	3(2.2)	3(2.3)	3(1.7)	3(1.9)	2(2.7)	3(4.8)	2(3.6)	2(1.6)		2.90
		Sectional time (s)	8.29	10.65	12.29	12.69	13.03	12.50	12.18	12.68	11.99	12.83		
		Cumulative time (s)	119.12	110.83	100.18	87.89	75.20	62.17	49.68	37.50	24.82	12.83	1:59.12	
		Speed (m/s)	9.65	18.78	16.27	15.76	15.35	16.00	16.42	15.77	16.68	15.59	15.78	
		Stride length (m)	4.25	7.85	7.33	7.28	7.25	7.47	7.37	6.91	7.15	7.02	7.07	
		Stride duration (s)	0.433	0.418	0.451	0.462	0.472	0.467	0.449	0.438	0.429	0.450	0.448	
		Stride efficiency (%)	28.26	96.20	83.99	82.71	82.13	87.24	84.99	74.68	79.79	77.07	78.09	
		Stride count	18.81	25.49	27.28	27.49	27.59	26.77	27.12	28.93	27.99	28.48	265.95	

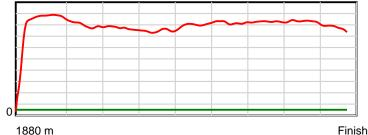
10 m Stride length 0.6 s Stride duration

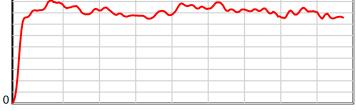












1880 m Finish

Note: Horizontal distance axis grid lines are 200m furlongs.

#### Disclaimer.

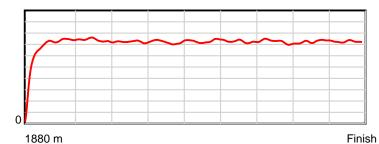


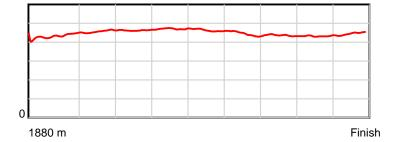


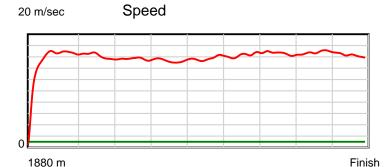


Result	TAB no.	Horse (Barrier)	1880 to	1800m to	1600m to	1400m to	1200m to	1000m to	800m to	600m to	400m to	200m to	Total or	Margin
5th	3	Second Dozen (9)	1800m	1600m	1400m	1200m	1000m	800m	600m	400m	200m	WP	Average	
		Position in running (margin)	-	6(2.4)	7(6.8)	7(6.0)	7(6.0)	7(5.5)	7(6.2)	7(8.3)	6(7.3)	6(5.2)		3.60
		Sectional time (s)	8.18	11.60	12.14	12.80	12.90	12.48	12.18	12.72	11.98	12.28		
		Cumulative time (s)	119.26	111.08	99.48	87.34	74.54	61.64	49.16	36.98	24.26	12.28	1:59.26	
		Speed (m/s)	9.79	17.24	16.47	15.62	15.50	16.03	16.42	15.72	16.69	16.29	15.76	
		Stride length (m)	4.34	7.51	7.51	7.23	7.29	7.43	7.34	6.86	7.22	7.26	7.08	
		Stride duration (s)	0.429	0.436	0.456	0.463	0.470	0.463	0.447	0.436	0.432	0.446	0.449	
		Stride efficiency (%)	29.48	88.25	88.17	81.63	83.05	86.21	84.11	73.46	81.38	82.39	78.43	
		Stride count	18.42	26.61	26.63	27.67	27.43	26.93	27.26	29.17	27.71	27.54	265.37	

10 m Stride length 0.6 s Stride duration









Note: Horizontal distance axis grid lines are 200m furlongs.

#### Disclaimer.







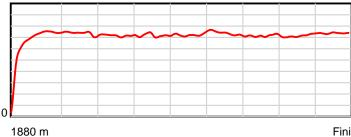
Finish

### January 07, 2015, Race 7, DEVONPORT CUP, Distance 1880m, Spreyton - Offset 0m

Result	TAB no.	Horse (Barrier)	1880 to	1800m to	1600m to	1400m to	1200m to	1000m to	800m to	600m to	400m to	200m to	Total or	Margin
6th	4	Streetwise Sav (13)	1800m	1600m	1400m	1200m	1000m	800m	600m	400m	200m	WP	Average	
		Position in running (margin)	-	5(2.4)	9(7.4)	9(8.1)	9(8.3)	9(7.8)	9(8.7)	10(10.9)	10(11.9)	8(8.9)		4.50
		Sectional time (s)	8.15	11.71	12.40	12.82	12.90	12.52	12.19	13.04	11.83	11.87		
		Cumulative time (s)	119.43	111.28	99.56	87.17	74.34	61.44	48.93	36.74	23.69	11.87	1:59.43	
		Speed (m/s)	9.82	17.08	16.13	15.60	15.50	15.97	16.41	15.34	16.91	16.85	15.74	
		Stride length (m)	4.46	7.43	7.31	7.11	7.23	7.46	7.37	6.77	7.17	7.36	7.05	
		Stride duration (s)	0.437	0.435	0.453	0.456	0.466	0.467	0.449	0.441	0.424	0.437	0.448	
		Stride efficiency (%)	31.15	86.36	83.54	79.07	81.63	86.90	84.82	71.54	80.31	84.72	77.74	
		Stride count	17.92	26.90	27.35	28.12	27.67	26.82	27.15	29.56	27.90	27.16	266.55	

Stride length Stride duration 10 m 0.6 s

Finish







Note: Horizontal distance axis grid lines are 200m furlongs.

#### Disclaimer.

1880 m

Tasracing Pty Ltd and Thoroughbred Ratings Pty Ltd accepts no responsibility for the completeness or accuracy of any of the information contained herein, and makes no representations about its suitability for any particular purpose. Users should make their own judgements about those matters and/or seek independent advice. You assume all risks associated with use of the data provided on this page.

1880 m

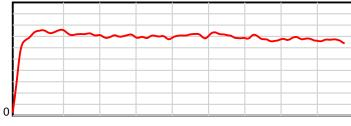




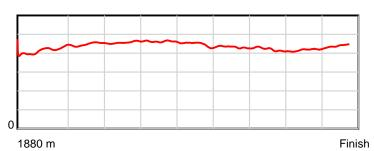


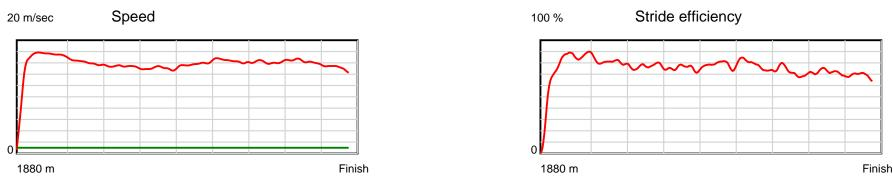
Result	TAB no.	Horse (Barrier)	1880 to	1800m to	1600m to	1400m to	1200m to	1000m to	800m to	600m to	400m to	200m to	Total or	Margin
7th	8	Lingo (4)	1800m	1600m	1400m	1200m	1000m	800m	600m	400m	200m	WP	Average	
		Position in running (margin)	-	1(0.0)	2(1.1)	2(1.9)	2(1.2)	2(1.2)	3(3.2)	2(4.5)	3(3.8)	4(3.3)		5.30
		Sectional time (s)	7.61	11.06	12.41	12.67	12.98	12.70	12.05	12.76	12.26	13.08		
		Cumulative time (s)	119.58	111.97	100.91	88.50	75.83	62.85	50.15	38.10	25.34	13.08	1:59.58	
		Speed (m/s)	10.51	18.08	16.12	15.79	15.41	15.75	16.60	15.67	16.31	15.29	15.72	
		Stride length (m)	4.37	7.54	7.19	7.19	7.13	7.14	7.17	6.64	6.77	6.67	6.86	
		Stride duration (s)	0.411	0.417	0.446	0.455	0.462	0.453	0.432	0.423	0.415	0.437	0.436	
		Stride efficiency (%)	29.88	88.89	80.83	80.74	79.34	79.67	80.32	68.81	71.71	69.58	73.54	
		Stride count	18.29	26.52	27.81	27.82	28.07	28.01	27.90	30.14	29.52	29.97	274.05	

10 m Stride length 0.6 s Stride duration









Note: Horizontal distance axis grid lines are 200m furlongs.

#### Disclaimer.

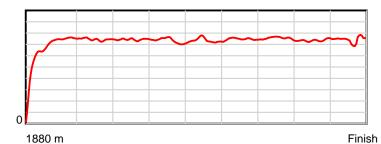


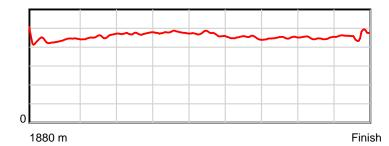


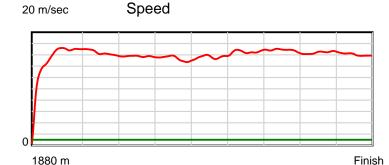


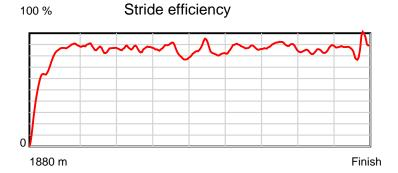
Result	TAB no.	Horse (Barrier)	1880 to	1800m to	1600m to	1400m to	1200m to	1000m to	800m to	600m to	400m to	200m to	Total or	Margin
8th	12	Uboa (11)	1800m	1600m	1400m	1200m	1000m	800m	600m	400m	200m	WP	Average	
		Position in running (margin)	-	4(1.2)	6(6.3)	8(7.2)	8(7.2)	8(7.0)	8(8.7)	9(10.5)	8(8.4)	7(6.5)		5.70
		Sectional time (s)	7.98	11.72	12.43	12.80	12.95	12.65	12.13	12.53	12.01	12.47		
		Cumulative time (s)	119.66	111.68	99.96	87.53	74.73	61.79	49.14	37.01	24.48	12.47	1:59.66	
		Speed (m/s)	10.03	17.06	16.09	15.62	15.44	15.81	16.49	15.96	16.65	16.04	15.71	
		Stride length (m)	4.63	7.43	7.31	7.36	7.37	7.43	7.41	7.17	7.47	7.29	7.18	
		Stride duration (s)	0.438	0.435	0.454	0.471	0.477	0.470	0.450	0.449	0.448	0.455	0.457	
		Stride efficiency (%)	33.52	86.17	83.53	84.60	84.79	86.20	85.87	80.34	87.14	83.13	80.53	
		Stride count	17.27	26.93	27.35	27.18	27.15	26.93	26.98	27.89	26.78	27.42	261.88	

10 m Stride length 0.6 s Stride duration









Note: Horizontal distance axis grid lines are 200m furlongs.

#### Disclaimer.

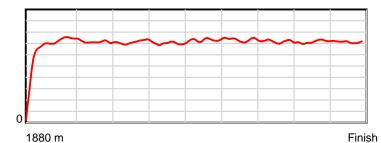


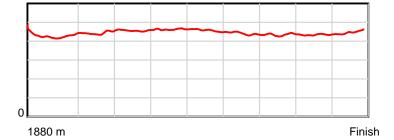


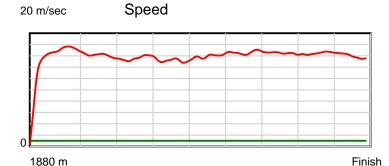


Result	TAB no.	Horse (Barrier)	1880 to	1800m to	1600m to	1400m to	1200m to	1000m to	800m to	600m to	400m to	200m to	Total or	Margin
9th	5	The Producer (10)	1800m	1600m	1400m	1200m	1000m	800m	600m	400m	200m	WP	Average	
		Position in running (margin)	-	7(3.1)	8(7.4)	10(9.0)	11(9.2)	11(9.2)	10(9.2)	8(10.4)	9(9.7)	9(9.0)		7.90
		Sectional time (s)	8.31	11.59	12.55	12.82	12.97	12.37	12.03	12.77	12.22	12.45		
		Cumulative time (s)	120.08	111.77	100.18	87.63	74.81	61.83	49.47	37.44	24.67	12.45	2:00.07	
		Speed (m/s)	9.62	17.26	15.94	15.60	15.42	16.17	16.63	15.66	16.37	16.06	15.66	
		Stride length (m)	4.45	7.31	7.05	7.12	7.12	7.42	7.34	6.81	7.10	7.19	6.98	
		Stride duration (s)	0.436	0.423	0.442	0.456	0.462	0.459	0.442	0.435	0.434	0.448	0.446	
		Stride efficiency (%)	30.92	83.47	77.63	79.16	79.26	85.94	84.29	72.41	78.70	80.86	76.05	
		Stride count	17.99	27.37	28.38	28.10	28.08	26.97	27.23	29.38	28.18	27.80	269.48	

10 m Stride length 0.6 s Stride duration









Note: Horizontal distance axis grid lines are 200m furlongs.

#### Disclaimer.

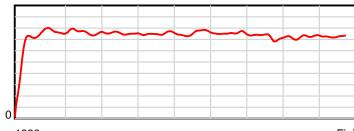







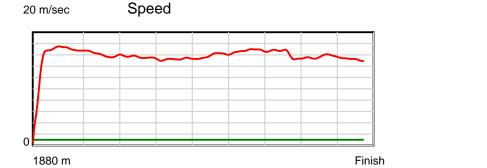
Result	TAB no.	Horse (Barrier)	1880 to	1800m to	1600m to	1400m to	1200m to	1000m to	800m to	600m to	400m to	200m to	Total or	Margin
10th	9	Ollie's Gold (8)	1800m	1600m	1400m	1200m	1000m	800m	600m	400m	200m	WP	Average	
		Position in running (margin)	-	10(3.9)	5(4.6)	6(5.2)	6(4.3)	6(4.1)	5(3.9)	4(5.5)	7(7.5)	10(9.1)		8.30
		Sectional time (s)	8.12	11.00	12.38	12.64	12.94	12.35	12.10	13.20	12.60	12.84		
		Cumulative time (s)	120.16	112.04	101.04	88.66	76.02	63.08	50.73	38.64	25.44	12.84	2:00.15	
		Speed (m/s)	9.85	18.18	16.16	15.82	15.46	16.19	16.53	15.15	15.87	15.58	15.65	
		Stride length (m)	4.28	8.04	7.60	7.62	7.58	7.79	7.54	6.73	7.31	7.43	7.27	
		Stride duration (s)	0.435	0.442	0.471	0.482	0.490	0.481	0.456	0.444	0.461	0.477	0.465	
		Stride efficiency (%)	28.63	101.00	90.35	90.66	89.81	94.88	88.85	70.80	83.57	86.27	82.54	
		Stride count	18.69	24.88	26.30	26.26	26.38	25.67	26.52	29.71	27.35	26.92	258.68	

10 m Stride length 0.6 s Stride duration





 1880 m
 Finish
 1880 m
 Finish





Note: Horizontal distance axis grid lines are 200m furlongs.

#### Disclaimer.







Result	TAB no.	Horse (Barrier)	1880 to	1800m to	1600m to	1400m to	1200m to	1000m to	800m to	600m to	400m to	200m to	Total or	Margin
11th	2	Red Eagle (12)												
		Position in running (margin)												
		Sectional time (s)												
		Cumulative time (s)												
		Speed (m/s)												
		Stride length (m)												
		Stride duration (s)												
		Stride efficiency (%)												
		Stride count												

Stride duration Stride length 10 m 0.6 s1880 m Finish 1880 m Finish Speed Stride efficiency 20 m/sec 100 % 1880 m Finish 1880 m Finish

Note: Horizontal distance axis grid lines are 200m furlongs.

#### Disclaimer.







Result	TAB no.	Horse (Barrier)	1880 to	1800m to	1600m to	1400m to	1200m to	1000m to	800m to	600m to	400m to	200m to	Total or	Margin
12th		O'reillys Geeg (7)	WP	Average										
		Position in running (margin)		10.00										
		Sectional time (s)												
		Cumulative time (s)	10:00.00											
		Speed (m/s)	3.13											
		Stride length (m)	nan											
		Stride duration (s)	nan											
		Stride efficiency (%)	nan											
		Stride count	0.00											

Stride duration Stride length 10 m 0.6 s1880 m Finish 1880 m Finish Speed Stride efficiency 20 m/sec 100 % 1880 m Finish 1880 m Finish

Note: Horizontal distance axis grid lines are 200m furlongs.

#### Disclaimer.

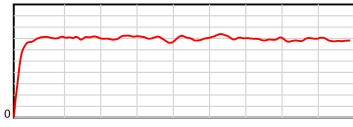




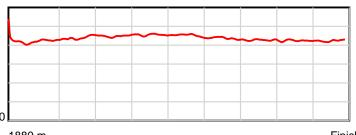


Result	TAB no.	Horse (Barrier)	1880 to	1800m to	1600m to	1400m to	1200m to	1000m to	800m to	600m to	400m to	200m to	Total or	Margin
13th	13	Evil Intent (2)	1800m	1600m	1400m	1200m	1000m	800m	600m	400m	200m	WP	Average	
		Position in running (margin)	-	9(3.7)	10(8.6)	11(10.4)	10(8.4)	10(8.4)	11(10.7)	11(13.1)	11(13.4)	11(13.6)		12.00
		Sectional time (s)	8.61	11.70	12.57	12.46	12.98	12.76	12.24	12.92	12.36	12.28		
		Cumulative time (s)	120.88	112.27	100.57	88.00	75.54	62.56	49.81	37.57	24.65	12.28	2:00.87	
		Speed (m/s)	9.29	17.09	15.91	16.05	15.41	15.67	16.34	15.48	16.18	16.29	15.55	
		Stride length (m)	4.62	7.17	6.98	7.19	7.01	7.11	7.14	6.62	6.84	6.91	6.84	
		Stride duration (s)	0.451	0.419	0.438	0.448	0.455	0.453	0.437	0.427	0.423	0.424	0.440	
		Stride efficiency (%)	33.29	80.31	76.03	80.71	76.79	78.89	79.68	68.40	73.21	74.58	73.13	
		Stride count	17.33	27.90	28.67	27.83	28.53	28.15	28.01	30.23	29.22	28.95	274.82	

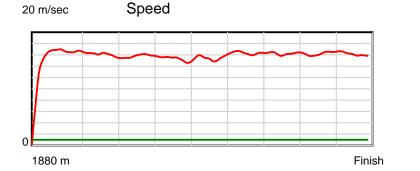
10 m Stride length 0.6 s Stride duration













Note: Horizontal distance axis grid lines are 200m furlongs.

#### Disclaimer.